

Step 1 final Technical Specification

Document information	
Project Title	Complexity Assessment and Resolution
Project Number	10.08.01
Project Manager	Thales
Deliverable Name	Step 1 final Technical Specification
Deliverable ID	D18
Edition	00.02.00
Template Version	03.00.00
Task contributors	
Indra, ENAIRE	

Abstract

This document is the Technical Specification for a sub-system inside the Local Traffic Complexity Management Functional Block. It addresses the sub-system required to ensure the support at local/sub-regional level of complexity assessment processes. The subsystem will provide basic assessment features through what-if functionalities and sector optimization to support the user on the resolution of imbalance air traffic situations.

This technical specification is under the OFA05.03.04 Enhanced ATFCM processes. It is based upon operational requirements and contains technical requirements specifying this system. The operational requirements are derived from P04.07.01 Step1 V3 Interim Complexity Management OSED, deliverable D62.

This is the first "Final TS" document for the generic "Complexity Assessment and Resolution Sub-System" and the requirements will be consolidated in the Final TS document with the information obtained during the validation process (EXE 10.08.01-VP-005).

1 Authoring & Approval

Name & Company	Position & Title	Date
Indra		1/05/2015
Reviewed By - Reviewers internal to the pr	roject.	
Name & Company	Position & Title	Date
Thales		26/06/2015
		24/00/2045
ENAIRE		24/06/2015
ENAIRE		24/06/2015
ENAIRE Reviewed By - Other SESAR projects, Airs	space Users, staff association, military, Indus	
	space Users, staff association, military, Indus Position & Title	
Reviewed By - Other SESAR projects, Airs		strial Support, other organisatio
Reviewed By - Other SESAR projects, Airs Name & Company		strial Support, other organisatio
Reviewed By - Other SESAR projects, Airs Name & Company ENAIRE		strial Support, other organisation
Reviewed By - Other SESAR projects, Airs Name & Company ENAIRE ENAIRE		Strial Support, other organisation Date 24/04/2016 04/03/2016

3

2

4

Approved for submission to the SJU By - Representatives of the company involved in the project.			
Name & Company Position & Title Date			
Thales		21/04/2016	
ENAIRE		21/04/2016	
Indra 21/04/2016			

5

Rejected By - Representatives of the company involved in the project.		
Name & Company	Position & Title	Date
<name company=""></name>	<position title=""></position>	<dd mm="" yyyy=""></dd>

6

Rational for rejection	
None.	

7 Document History

Edition	Date	Status	Author	Justification
00.00.01	1/05/2015	Draft		First Draft
00.00.02	27/05/2015	Draft		Draft for reviewing
00.00.03	12/06/2014	Revised Draft		Updated version with comments from reviewers
00.00.04	6/07/2015	Final version		Final version addressing the comments from the reviewers
00.01.00	31/07/2015	Final version		Final version submitted to SJU
00.01.02	14/09/2015	Final version		Final version addressing SJU comments.
00.01.00	14/03/2016	Final version		Final version

founding members



Avenue de Cortenbergh 100 | B -1000 Bruxelles

www.sesarju.eu

00.02.00	29/04/2016	Final Version	L
00.02.00	29/04/2010	Final version	L

Final version addressing SJU comments

8 Intellectual Property Rights (foreground)

9 This deliverable consists of SJU foreground.

founding members



Avenue de Cortenbergh 100 | B -1000 Bruxelles www.sesarju.eu

4 of 71

10 Table of Contents

11	EXECU	FIVE SUMMARY	6
12	1 INT	RODUCTION	7
13	1.1	PURPOSE OF THE DOCUMENT	7
14	1.2	INTENDED READERSHIP	
15	1.3	INPUTS FROM OTHER PROJECTS	
16	1.4	STRUCTURE OF THE DOCUMENT	
17	1.5	REQUIREMENTS DEFINITIONS – GENERAL GUIDANCE	
18	1.6	FUNCTIONAL BLOCK PURPOSE	9
19	1.7	FUNCTIONAL BLOCK OVERVIEW	
20	1.8	GLOSSARY OF TERMS	
21	1.9	ACRONYMS AND TERMINOLOGY	
22	2 GE	NERAL FUNCTIONAL BLOCK DESCRIPTION	14
23	2.1	CONTEXT	
24	2.2	FUNCTIONAL BLOCK MODES AND STATES	
25	2.3	MAJOR FUNCTIONAL BLOCK CAPABILITIES	
26	2.4	USER CHARACTERISTICS	19
27	2.5	OPERATIONAL SCENARIOS	20
28	2.6	FUNCTIONAL	20
29	2.6.	1 Functional decomposition	
30	2.6.	2 Functional analysis	23
31	2.7	Service View	27
32	3 FUI	ICTIONAL BLOCK FUNCTIONAL AND NON-FUNCTIONAL REQUIREMENTS	
33	3.1	CAPABILITIES	
34	3.1.	1 Traffic Complexity Assessment Requirements	
35	3.1.	2 Traffic Complexity Measurement Requirements	
36	3.1.	3 Assessment and Measurement Complexity Comparison Requirements	
37	3.1.	4 What-if Sectorization Requirements	
38	3.1.	5 What-if Trajectory Requirements	40
39	3.1.	6 Predefined What-if Trajectory Based Actions Requirements	
40	3.1.	7 Sectorization Optimization Requirements	45
41	3.1.	8 HMI Requirements	
42	3.1.	9 Configuration Requirements	58
43	3.2	Adaptability	
44	3.3	PERFORMANCE CHARACTERISTICS	60
45	3.4	SAFETY & SECURITY	61
46	3.4.	1 Safety Requirements	61
47	3.5	MAINTAINABILITY	
48	3.6	RELIABILITY	
49	3.7	FUNCTIONAL BLOCK INTERNAL DATA REQUIREMENTS	64
50	3.8	DESIGN AND CONSTRUCTION CONSTRAINTS	65
51	3.9	FUNCTIONAL BLOCK INTERFACE REQUIREMENTS	66
52	4 AS	SUMPTIONS	69
53	5 REI	ERENCES	70
54	5.1	USE OF COPYRIGHT / PATENT MATERIAL /CLASSIFIED MATERIAL	70
55	5.1.		
56			

founding members



Avenue de Cortenbergh 100 | B -1000 Bruxelles www.sesarju.eu

57 List of tables

58	Table 1: Requirements layout	9
59	Table 2: Acronyms table 1	3

60

61 List of figures

62	Figure 1: TS document with regards to the other SESAR deliverables	7
63	Figure 2: ER/APP ATC System Functional Breakdown	10
64	Figure 3: Local Traffic Complexity Management Functional Block	10
65	Figure 4: Functional block modes	
66	Figure 5: Major Functional Block Capabilities	
67	Figure 6: Functional decomposition.	21
68	Figure 7: Cognitive approach main data flows	
69	Figure 8: Additional complexity indicators function	
70	Figure 9: FTS, cognitive WL calculation and additional complexity indicators	
71	Figure 10: Measure WL function	
	0	

72





73 **Executive summary**

74 This document establishes the Technical Specification (TS) describing the requirements related to the

implementation of the "Complexity Assessment and Resolution" system in Step 1 V3 associated with
 Local Traffic Complexity Management Functional Block. It is defined in the context of Step 1 V3 of the
 SESAR Validation and Verification (V&V) Storyboard.

The prototype requirements defined in this document are compliant with the operational requirements related with Complexity Prediction, What-if Trajectory and What-if Sectorization defined in the P04.07.01 OSED [8], SPR [9] and INTEROP [10] documents. These requirements will be consolidated with the information provided by the P04.07.01 after the validation process (EXE 10.08.01 VP-005).

The main function provided by the Complexity Assessment and Resolution system is to support assessment of air traffic complexity and to support user decision making about what-if trajectory functionalities and operational sectorization proposing an optimal sector configuration in a local/ subregional scope.

The assessment support is achieved by complexity analysis performed by using three different approaches and the proposal of optimal sector configuration. The functionality is realized by the subsystem as an element of the whole functional block.

90 The complexity analysis functionality is performed by means of different approaches. Complexity

- 21 calculation approaches are defined in the section 2.2.10 of the P4.7.1 OSED document [8].
- 92 Concerning the management of the trajectory prediction data, two approaches are addressed.
- FTS approach: Based on the trajectory prediction processed by Fast Time Simulation.
- Approach based directly on the trajectory prediction.
- 95 Regarding workload computation two approaches are implemented:
- Cognitive approach
 - Algorithmic approach (Lyapunov and/or deterministic algorithms)
- 98 Other main goal of the project is the comparison and validation of the different approaches for the 99 complexity analysis.
- 100 The support to the user decision making in overloaded air traffic situations is provided by means of 101 what-if trajectory, what-if sectorization functionalities and optimal sectorization proposals.
- 102

97

- 103
- 104
- 105
- 106
- 107

founding members

Avenue de Cortenbergh 100 | B -1000 Bruxelles www.sesariu.eu

108 **1** Introduction

109 1.1 Purpose of the document

110 This document describes the technical requirements of the sub-system to be developed for the 111 Complexity Assessment and Resolution system.

This information will serve for the design and development of a prototype to be verified by P10.08.01
and validated by P04.07.01 (Complexity Management in En Route) in the context of Step 1 SESAR
V&V Roadmap (Data Set (DS) 14) [14].

115 These requirements describe functional and capabilities specifications covering performance, 116 safe/security and reliability characteristics under which the prototype has to perform.

117 The relations between this technical specification documents with regards to the other SESAR 118 deliverables are illustrated in *Figure 1*.

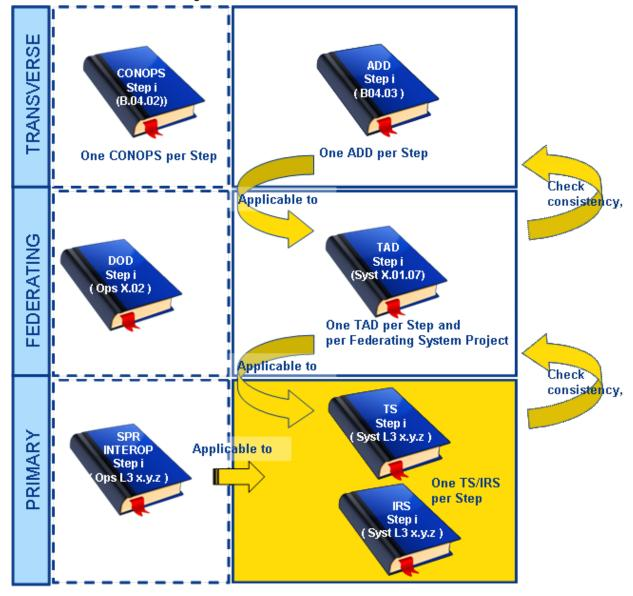




Figure 1: TS document with regards to the other SESAR deliverables

founding members

Avenue de Cortenbergh 100 | B -1000 Bruxelles

www.sesarju.eu

121 **1.2 Intended readership**

- 122 This document is intended for the following audience:
- Operational project P04.07.01 (Complexity Management in En Route) as the source of the operational requirements.
- Project 13.02.03 for using air traffic complexity information during the DCB process.
- WPB4.3 as the SESAR Technical Architect.
- OFA 05.03.04 as activity coordinator.
- P10.01.07 (ATC System specification) for maintaining the functional block and to contribute to the definition of the architecture.

130 **1.3 Inputs from other projects**

Project 04.07.01 is identified as the source of operational requirements related to ComplexityAssessment and Resolution in which the technical requirements are based.

Project 10.01.07 D115 TAD Technical Architecture Description [7] will be the input to allocate
 prototype requirements in the corresponding functional Block (Local Traffic Complexity Management
 (LTCM).

136

137 1.4 Structure of the document

- 138 This document has the following structure based in the SJU TS template [11]:
- 139 Chapter 1: Introduction.
- 140 Chapter 2: General Functional Block Description
- 141 Chapter 3: Functional Block Functional and non-Functional Requirements
- 142 Chapter 4: Assumptions
- 143 Chapter 5: Referenced documents

144 **1.5 Requirements Definitions – General Guidance**

- 145 Requirements have been developed according to the SESAR Requirements and V&V Guidelines [2].
- 146 In order to facilitate importing of the requirements in a DOORS data base it has been used the toolbox 147 delivered by the IS that provides the following layout described in [3].
- 148 The layout is illustrated below:

149 [REQ]

[REQ]	
Identifier	
Requirement	
Title	
Status	
Rationale	
Category	
Validation Method	
Verification Method	

150



Avenue de Cortenbergh 100 | B -1000 Bruxelles www.sesariu.eu

8 of 71

151 [REQ Trace]

Relationship	Linked Element Type	Identifier	Compliance
<satisfies></satisfies>	<enabler></enabler>	Enabler code	<full></full>
<satisfies></satisfies>	<atms requirement=""></atms>	INTEROP or SPR Requirement Identifier	<full></full>
<allocated to=""></allocated>	<functional block=""></functional>	Functional block Identifier	N/A
<applies_to></applies_to>	<operational area="" focus=""></operational>	Operational Focus Area Identifier	N/A
<changed because="" of=""></changed>	<change order=""></change>	Change reference	N/A
<allocated to=""></allocated>	<project></project>	Project Identifier	N/A

152

Table 1: Requirements layout

- 153 The requirement Identifier follows the structure proposed by the SJU Guidelines, therefore having the 154 following structure:
- 155 <Object type>-<Project code>-<Document code>-<Reference number 1>.<Reference number 2>
- 156 The four digits (abcd) of the <Reference number 1> field are structured inside this project as follows:
- 157 a (first digit) represents the Step.
- b (second digit) represents the requirement type according to the SJU TS template sections (1 for
 functional/capability requirement, 2 for adaptability requirements, 3 for performance requirements, 4
 for safety & security requirements, 5 for maintainability requirements, 6 for reliability requirements, 7
 for component internal data requirements, 8 for design and construction requirements and 9 for
 component interface requirements).
- 163 c (third digit) represents the subtype requirement when needed. If there are no subtypes requirements164 it will be set to 0.
- d (fourth digit) is to be used freely. In this case of Complexity assessment this digit will be always set
 to 0 or it would be used to complement the <Reference number 2> field.
- 167 This structure will prevent having duplicated identifiers in the different P10.08.01 project Steps.

168 **1.6 Functional block Purpose**

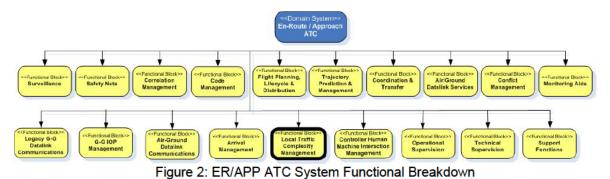
- 169 Local Traffic Complexity Management Functional Block purpose is to support the user in the
- assessment of air traffic complexity.
- 171 FB provides the user a foreseen view of the air traffic situation, using workload and complexity
- 172 indicators values along the specified time horizon.
- 173 This FB enables the user to know beforehand imbalanced and overloaded air traffic situations, and
- helps on selecting needed measures to adapt the ATC capacity and the foreseen demand. It supports
- the user on assessing the impact of the selected measures by means of what-if functionalities.
- 176 Moreover it provides the user with a sectorization optimizer to propose optimal airspace sector
- 177 configurations based on defined constraints and criteria to balance the ATC capacity with the
- 178 foreseen traffic demand.

179 **1.7 Functional block Overview**

- 180 The Local Traffic Complexity Management Functional Block (LTCM) is described in "10.01.07
- 181 Technical Architecture Description" [7] as a part of the global ER/APP ATC System.
- 182 The following picture provides a context for LTCM in the whole ER/APP System functional 183 breakdown:

founding members

Avenue de Cortenbergh 100 | B -1000 Bruxelles www.sesarju.eu



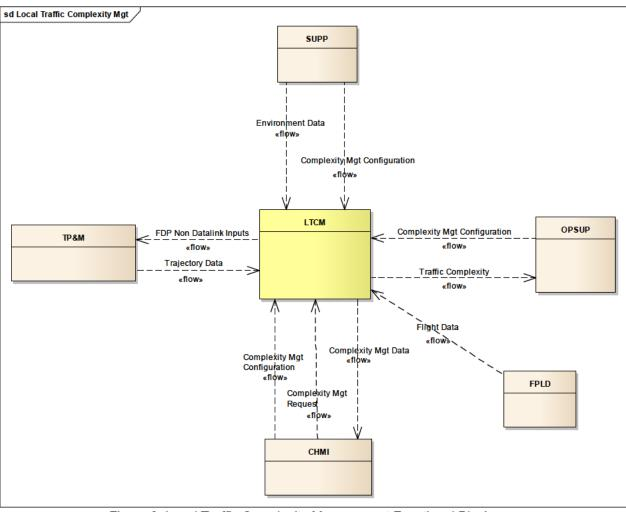
184 185

186

187

Local Traffic Complexity Management Functional Block calculates traffic complexity within predefined 188 airspace volumes and derives the constituent factors contributing to complexity to facilitate the 189 identification of measures that could be taken to adjust either traffic flows or the airspace sectorization 190 to optimise the efficiency of the ATC/ATM services of En-route/Approach ATC Centres in high traffic 191 density airspace.

192



193 194 195 196 197

Figure 3: Local Traffic Complexity Management Functional Block

For further information about related functional blocks and their respective relations with technical blocks and connectivity capabilities, see "10.01.07 Technical Architecture Description" [7].

founding members

Avenue de Cortenbergh 100 | B -1000 Bruxelles

www.sesarju.eu

10 of 71

198 **1.8 Glossary of terms**

199	The ter	ms described below will be used along the document:
200 201 202 203 204	•	 Additional complexity indicators: Entry Rate – Number of flights entering the sector during a certain time period (calculation window) Occupancy – Number of flights simultaneous within the sector in a certain time period (calculation window)
205 206 207	•	Aircraft workload contribution: amount of workload that is subtracted from the total workload estimation/calculation when an aircraft is removed from the estimation/calculation. It is used to identify and understand the individual contribution of each aircraft to the overall workload.
208 209	•	Calculation Window: Time interval considered for the calculation of figures per each complexity indicator.
210 211	•	Cognitive Channels: are considered within the multiple resources model as the perceptual, cognitive or motor resources available to develop the actions.
212 213	•	Control event: Actuation that an ATCO performs on traffic in the sector under his control.
214 215 216	•	Estimation quality: it determines the reliability of the workload estimated according to a time horizon. It depends on two factors: Information quality and the quality of the Workload calculation method.
217 218	•	Granularity: Sliding window size of the complexity figures calculations, i. e. Time interval between two complexity figures in the WL, Occupancy or Entry Rate Matrixes.
219 220	•	Information quality: it determines the reliability of the information; that is, the probability that the trajectories of flights do not change.
221 222	•	Time Horizon: Time interval considered for prediction per complexity indicator. The time frame envisaged is between 5 minutes and 3 hours.
223 224	•	What-if: functionality that allows testing different options to resolve potential overload situations with the purpose of exploring their impact.
225 226 227	•	Workload factors: parameters that have a sizable impact on the system like other additional complexity indicators as well as other complementary information related to the number of aircrafts, trajectories, volumes, sector configuration, distribution of the traffic and conflicts.
228 229	•	INAP: This process plans and organises air traffic within an area of operation (sector family) such that situations of excessive complexity and air traffic controller workload can be avoided.
230 231	•	Sector family: represents a group of adjoining airspace blocks that are treated as a single ATM airspace entity for the purposes of the INAP process.
232 233	•	Workload matrixes: Set of WL estimations calculated on a specific time horizon for every Sector that composes the part of the airspace being assessed.
234		

235 1.9 Acronyms and Terminology

Term	Definition	
ADD	Architecture Definition Document	
АТМ	Air Traffic Management	

founding members

Avenue de Cortenbergh 100 | B -1000 Bruxelles www.sesarju.eu

11 of 71

Term	Definition	
CAR	Complexity Assessment and Resolution	
снмі	Controller Human Machine Interface Management (Functional Block)	
DB	Data Base	
DOD	Detailed Operational Description	
E-ATMS	European Air Traffic Management System	
EAP	Extended ATC Planner	
EFD	ETFMS Flight Data	
ETFMS	Enhanced Tactical Flow Management System	
нмі	Human Machine Interface	
INAP	Integrated Network management function / Atc planning Process	
FD	Flight Data	
FDP	Flight Data Processor	
FPLD	Flight Plan- Life Management – Data Distribution (Functional Block)	
FTS	Fast Time Simulator	
IRS	Interface Requirements Specification	
INTEROP	Interoperability Requirements	
LTCM	Local Traffic Complexity Management	
LTM	Local Traffic Manager	
MSA	Multi Sector Area	
MSP	Multi Sector Planner	
NMF	Network Management Function	
OPSUP	Operational Supervision (Functional Block)	
OSED	Operational Service and Environment Definition	
PC	Planning Controller	
RLI	Recording and Logging Infrastructure	
SESAR	Single European Sky ATM Research Programme	

founding members



Avenue de Cortenbergh 100 | B -1000 Bruxelles www.sesarju.eu

Term	Definition		
SJU	SESAR Joint Undertaking (Agency of the European Commission)		
SJU Work Programme	The programme which addresses all activities of the SESAR Joint Undertaking Agency.		
SESAR Programme	The programme which defines the Research and Development activities and Projects for the SJU.		
SPR	Safety and Performance Requirements		
SUPP	Support Functions (Functional Block)		
TAD	Technical Architecture Description		
TP&M	Trajectory Prediction & Management (Functional Block)		
тѕ	Technical Specification		
TSA	Temporary Segregated Area		
WL	Workload		

236 237

Table 2: Acronyms table

founding members



13 of 71

238 **2 General Functional block Description**

239 2.1 Context

This document is the Technical Specification (TS) for SESAR Step1 LTCM defined in 10.01.07 Step 1
 TAD [7].

The sub-system aims to support ATCOs in identification of complex air traffic situations and the evaluation of measures to de-conflict and reduce the complexity. It supports the user in keeping the declared ATC capacity and foreseen traffic demand balanced during the defined time horizon.

- 245 Main objectives of the sub-system described in this TS are the following:
- Traffic complexity assessment.
- To support the user in solving imbalanced situation by means of:
- 248 o What-if sectorization (alternatives generation).
- 249 o Sector configuration optimization.
- 250 o What-if Trajectories assessment.
- 251
- Although it is not an explicit function in the functional block, the sub-system defined in this TS adds the following functionality that will be described in the corresponding sections:
- Traffic complexity measurement:
- 255 Complexity calculation based on real data.
- Predicted and measured complexity comparison:
- 257This function allows the user to adjust the complexity calculation algorithms and to258increase the user confidence on the prediction tool.
- 259
- Functionally speaking, the system described in this Technical Specification introduces the following functionalities in relation to the baseline systems:
- New complexity prediction calculation based on cognitive approach, augmented algorithmic and fast simulation former complexity calculators.
- Prediction time horizon increased to 180 minutes.
- Added information about flights of each sector in the flight list window.
- New information about contribution of each flight to the traffic complexity in each sector during a specified time interval.
- Complexity assessment for real situation based on recorded data during the operation.
- Comparison between the predicted and measured complexity.
- Sectorization optimization based on the new prediction calculations.
- What-if functionalities based on flight trajectories.
- Predefined sets of trajectory what-if actions.
- 273

founding members

Avenue de Cortenbergh 100 | B -1000 Bruxelles www.sesariu.eu

Project Number 10.08.01 D18 - Step 1 final Technical Specification

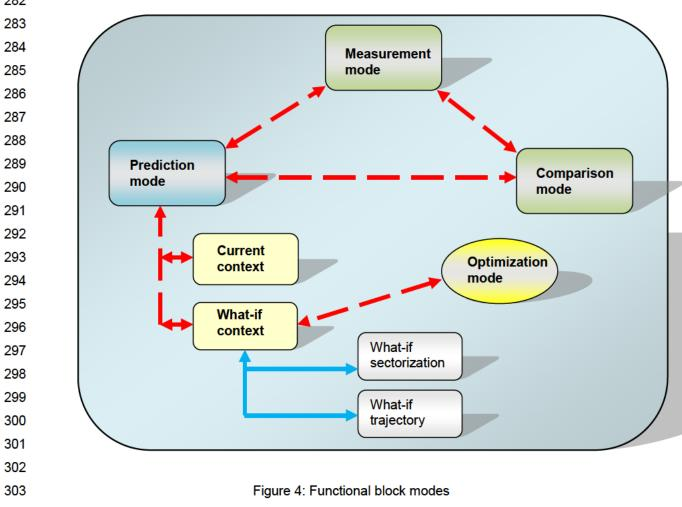
274 2.2 Functional block Modes and States

In order to tackle the complexity assessment of traffic situation and to support the user to solve imbalance traffic situations the sub-system can be used in different modes depending on the functionality provided to the user. The system aims just to support the user decision making process therefore the system proposal will not be implemented in the real operational traffic situation.

The sub-system can work in three main modes depending on the information used for the computations and the results displayed on the HMI to the user:

281 The following diagram shows the basic modes of the sub-system defined in this TS:

282



305 Prediction mode (Complexity Assessment)

The sub-system predicts air traffic complexity within a look-ahead time horizon. It shows to the user the workload matrixes and additional complexity indicators (i.e. occupancy and entry rate) in the current sectorization plan and it provides several what-if functionalities.

- 309 The sub-system can be used in two main sub-modes:
 - Current context sub-mode.
 - What-if context sub-mode.
- 311 312

310

304

313 Current context sub-mode:

founding members

Avenue de Cortenbergh 100 | B -1000 Bruxelles www.sesarju.eu

- 314 The sub-system in current context sub-mode displays the traffic complexity prediction based 315 on the current operational sector configuration and the real flights. The information is displayed in a dedicated window and it represents the sector configuration plan to be 316 followed. 317
- This mode provides the real picture of the air traffic to the user and it is synchronized with the 318 • following information from the operational environment: 319 320
 - o flight plan updates for real flights.
 - sectorization changes. 0
- 322 This mode is always active and cannot be cancelled so the user is always aware of the real 323 traffic situation.
- 324 What-if context sub-mode:
- 325 The sub-system allows the user to generate alternate strategies like different airspace 326 configurations or sectorizations and evaluate the calculated traffic complexity.
- The sub-system creates specific windows for each what-if situation where the user can 327 propose sector configurations. The sub-system calculates the traffic complexity of each what-328 329 if situation and the results can be evaluated by the user.
- 330 What-if windows can be closed when the user considers that the what-if situation is not ٠ 331 needed anymore.
- 332 Sector configuration proposal on this mode should be limited to the standard sectorizations • 333 available in the sub-system that have been validated by the operational expert for the specific 334 ATC environment.
- Trajectory proposals on this mode has been agreed to be limited to the most used in real 335 • situations i.e level capping, rerouting and ground delay. 336
 - The system will provide predefined what-if actions on trajectory to solve imbalance air traffic situations based on well known solutions validated in the past.
- 339 340

337 338

321

341 Measurement complexity mode

- 342 The objective of this mode is post operational computation of the traffic complexity based of real flight data recorded during real operations. 343
- 344 To compute the traffic complexity is based in the same type of approach of the prediction mode (i.e. 345 algorithmic and cognitive approaches) so that the results can be compared with the predicted traffic 346 complexity.
- 347 Input data in this mode are the recorded real trajectories flown, flight plans and actions implemented by controllers on them, therefore the calculated traffic complexity is a measurement of the real 348 situation of air traffic flown. 349
- 350 Traffic complexity measure is displayed in a similar way to predicted traffic complexity so that they can 351 be easily be evaluated by operational experts.
- 352

353 Assessment and Measurement Complexity Comparison mode

- The goal of the sub-system is to provide a clear way to compare the results of the Predicted and 354 Measurement complexity calculations. 355
- 356 The sub-system recovers the stored predicted and measured complexity values calculated for a specific time period and sectorization plan and it displays the comparison of those values so that the 357 user can evaluate the prediction tool accuracy. 358
- 359 The comparison mode results address two main objectives:
- 360 To adjust the algorithms and configuration parameters used during the prediction phase in 361 order to improve the accuracy of the prediction methods.

Avenue de Cortenbergh 100 | B -1000 Bruxelles www.sesarju.eu

16 of 71

founding members

- The user will increase the confidence on the prediction tool as it produces more realistic values for the traffic complexity predictions.
- 364

365 Sectorization optimization mode

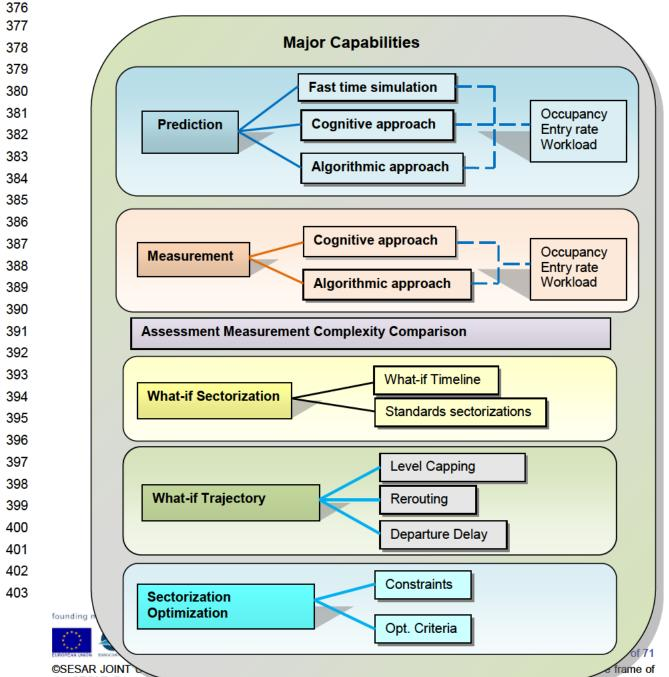
366 The sub-system in this mode supports the user on solving imbalanced traffic situations.

The sector optimizer provides a set of solutions, i.e. the scheduling of sector configurations from the current time up to a time horizon, according to a set of constraints that best fit predefined criteria (cost functions).

370 2.3 Major Functional block Capabilities

The sub-system relies on a set of functionalities (capabilities) to achieve the objectives of the functional block, e.g. Traffic complexity assessment and to support the user to solve imbalanced situation between air traffic demand and capability on ATC environment.

The following diagram illustrates the functionalities of the sub-system to perform the objectives of the functional block:



the SESAR Programme commanced by the Lo and Loncocontined. Reprint with approval or publisher and the source properly acknowledged

404	
405	
406	
407	
408	Figure 5: Major Functional Block Capabilities
409	
410	
411	A brief description of the functionalities of the figure is following:
412	1 Prediction:
413	The sub-system predicts traffic complexity based on the following capabilities:
414	• The sub-system calculates air traffic complexity based on the flight plans information.
415 416	• The sub-system calculates the contribution of each flight to the traffic complexity and shows it to the user.
417	Three approaches could be used to calculate the complexity:
418	 Based on trajectory prediction processed by Fast time simulation.
419	 Based directly on the trajectory prediction using two approaches:
420	 Algorithmic approach (Deterministic and/or Lyapunov algorithms).
421	Cognitive channels approach.
422	Three types on complexity indicator can be used to compute the traffic complexity:
423	 Occupancy: This is the number of aircraft in the sector.
424 425	 Entry rate: This is the number of aircraft predicted to enter the sector within the next hour.
426	 Workload: This is the workload for an operational sector.
427	
428	2 Measurement of traffic complexity:
429 430 431	The sub-system uses the same complexity calculation methods as in the prediction functionality but the input data are the real flight flown, flight plans and commands performed by the controller during the operation.
432 433 434	This functionality provides a measurement of the real traffic complexity produced during time interval defined by the user.
435	3 Assessment and measurement complexity comparison:
436	Based on the predicted complexity values and the measured complexity values recorded during the
437 438	specific time interval defined by the user, the sub-system calculates differences between the traffic complexity using predicted data and real data.
439	This function is provided as a "post-analysis data" functionality.
440	
441	4 What-if sectorization:
442 443	This function allows the user to modify/propose the sector configuration (what-if sectorization) and the sub-system will compute the traffic complexity related to the new air traffic situation.
444	
445	5 What-if trajectory:
	Avenue de Cortenbergh 100 B -1000 Bruxelles

Avenue de conce www.sesarju.eu

18 of 71

This function allows the user to modify/propose the trajectory of any what-if flight and the sub-system will compute the traffic complexity related to the new what-if air traffic situation.

The three different aspects of the what-if flight trajectory that will be proposed by the user by means of this functionality are the following:

- Level capping.
- Rerouting.
- Departure delay.
- 453
- 454 5.- Sectorization optimization:
- This functionality supports the user on finding the optimal sectorization to solve imbalanced traffic situations.
- 457 It uses an optimization algorithm to propose a set of ranged solutions to the user to evaluate and 458 decide the implementation of the selected solution.
- 459

460 **2.4 User Characteristics**

- The user of the prototype is involved on the complexity assessment as part of the INAP global
- 462 process.
- INAP is performed within a sector family and links the Network Management Function with ATCplanning.
- 465 The INAP process includes the following sub-processes/activities:
- Monitor and manage workload distribution within a sector family.
- 467
- Implement DCB measures taken within the scope of sector family.
- 468
- Monitor the execution of the measures and the situation at the sector family level.
- Perform early conflict detection and resolution (the implementation of the resolution might be shared with the control sector).
- Integrate NMF measures, traffic synchronisation and strategic conflict management measures.

The primary concern of INAP is to make sure that the planned ATC centre and sector resource arrangements match the expected air traffic load and complexity. The intention of INAP is to ensure that the complexity of the future air traffic situations in any sector within the Sector Family allows resolution of aircraft conflicts to be found at an acceptable level of controller workload and within acceptable limits of individual RBT modifications.

- To achieve this, clear and beneficial procedures to cover the integration of Network ManagementFunction and ATC planning in INAP have to be established.
- These sub-processes/activities are shared by roles known today as: Local Traffic Management role, Complexity Management, eExtended ATC Planner role... Nevertheless, further coordinated work between WPB 04.02 / SWP 07.02 and SWP 04.02 is needed on role(s) related to INAP, which could result in a new role distribution, or a new task sharing between the existing roles.
- 484
 <u>Planning Controller (PC)</u> will assume the role of pre-tactical de-confliction of trajectories by utilising automated support planning tools to review Reference Business Trajectories.
- 486
 487
 488
 488
 488
 488
 488
 488
 488
 489
 480
 480
 480
 480
 480
 480
 481
 481
 482
 483
 483
 484
 484
 484
 484
 485
 485
 486
 486
 486
 486
 487
 487
 488
 488
 488
 488
 488
 488
 488
 488
 488
 488
 488
 488
 488
 488
 488
 488
 488
 488
 488
 488
 488
 488
 488
 488
 488
 488
 488
 488
 488
 488
 488
 488
 488
 488
 488
 488
 488
 488
 488
 488
 488
 488
 488
 488
 488
 488
 488
 488
 488
 488
 488
 488
 488
 488
 488
 488
 488
 488
 488
 488
 488
 488
 488
 488
 488
 488
 488
 488
 488
 488
 488
 488
 488
 488
 488
 488
 488
 488
 488
 488
 488
 488
 488
 488
 488
 488
 488
 - Avenue de Cortenbergh 100 | B -1000 Bruxelles www.sesarju.eu

20 of 71

- traffic patterns, assure the provision of information on upcoming congestion, initiate CDM
 processes to find solutions to reduce traffic complexity when needed and verify the
 applicability of proposed solutions of airspace users etc.
- Extended ATC Planner (EAP) is responsible for ATC planning task within his area of operation Multi Sector Area (MSA) comprising of two or more of the present control sectors. His principal task is, with automated support, to check the planned trajectory of aircraft within his area of responsibility for potential separation risk, and co-ordinate entry/exit conditions with adjacent MSPs/PCs leading to conflict free trajectories.
- 497 <u>ACC Supervisor</u> is responsible for planning ATCO resources in cooperation with LTM.
- 498

499 **2.5 Operational Scenarios**

500 The sub-system described in this TS document will perform the Complexity Assessment and 501 Resolution (CAR) as part of the operational scenario "OS-4-02 Complexity Management in En Route" 502 defined in [12] and specifically described in the Operational Scenario 1 defined in [8].

This scenario describes actions taken within an ACC to manage complexity through the deployment of pre-determined ATC Sector Configurations and specific measures to modify trajectories. It takes place in a busy ATC environment during a period of high traffic demand. The Complexity is assessed through a complexity management tool between 15 to 180 minutes before sector entry. Depending upon the prevailing circumstances (ACC specific or local requirements, staffing, traffic situation, time etc) the individual or team managing the complexity could differ. The Scenario indicates, in broad terms, a sequence of actions taken to reduce a predicted period of high complexity within a sector.

- 510
- 511

512 **2.6 Functional**

513 **2.6.1 Functional decomposition**

514

515 The main functionalities of the sub-system as it was described in the section 2.3 are to perform the 516 calculation of complexity air traffic situation and to support the user to balance the traffic demand and 517 the ATC available capacity.

518 Different approaches are used to calculate the air traffic complexity and, as an additional functionality, 519 the sub-system tackles with the post-analysis and comparison of the predicted traffic and the real 520 traffic in order to assess the accuracy of the complexity calculation approaches.

521 The sub-system functions are directly related with the modes described in the section 2.2 in such a 522 way that the functional decomposition will show the same structure as the modes the sub-system 523 works.

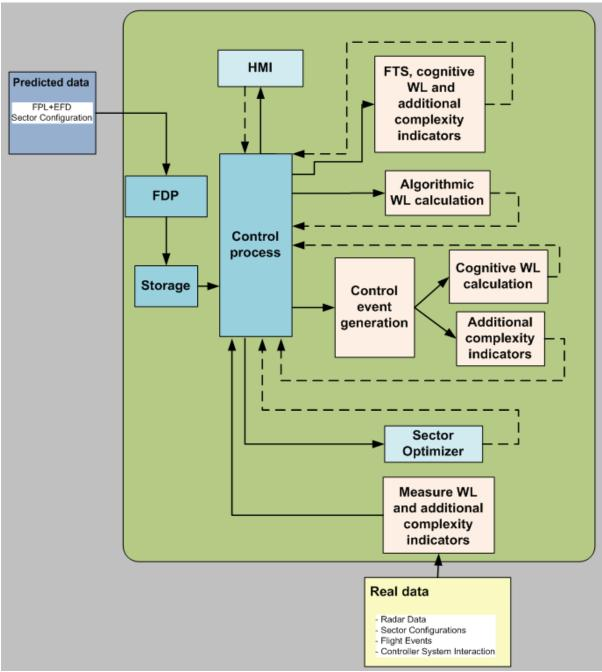
524 The sub-system functional decomposition is shown in the following picture:

525

founding members



Avenue de Cortenbergh 100 | B -1000 Bruxelles www.sesarju.eu



534

535

536

- Figure 6: Functional decomposition.
- 530 Those functions can be grouped depending on the main functionalities as it is described below:

531 **Prediction functionality (Complexity Assessment):**

- 532 The sub-system calculates the traffic complexity based on prediction traffic information by means of 533 the following functions:
 - Control process: To control the global process and the data interchange between modules.
 - FDP: To process and filter the information of flight plans and EFDs received from the external system.

founding members



Avenue de Cortenbergh 100 | B -1000 Bruxelles

www.sesarju.eu

21 of 71

- Storage: To store all the relevant information, e.g. flight plans, predicted workload matrixes, real flight data, etc.
- Control event generation: Based on flight data generates the control events for the Cognitive and WL factor calculations.
- Additional complexity indicators calculation: To compute the traffic complexity based on the occupancy and entry rate complexity indicators.
- Cognitive WL calculation: To compute the traffic complexity based the cognitive channels approach.
- Algorithmic WL calculation: To compute the traffic complexity based the algorithmic approach.
- FTS, cognitive WL calculation and additional complexity indicators: To compute the traffic complexity based on fast time simulation and cognitive approach.
- HMI: To display the results of the prediction processes and manage the user inputs.
- 549

550 What-if sectorization functionality:

- As part of the prediction mode the sub-system allows the user to generate what-if sectorization proposals and to assess the traffic complexity of those proposals.
- 553 The functions involved specifically in the what-if sectorization are:
- Control process: To control the global process and the data interchange between modules.
- FDP: To process the information of the flight plans and the what-if sectorizations generated by the user.
- Storage: To deliver the predefined standard sector configurations and the flight plans information.
- HMI: It allows the user to generate proposals of what-if sector configuration by changing the sectorization time line or by selecting any available standard sector configuration. Moreover the HMI displays the traffic complexity calculated for those what-if proposals.
- 562 This calculation of the traffic complexity is performed by the same functions used in the prediction 563 functionality.
- 564

565 What-if trajectory functionality:

566 As part of the prediction mode the sub-system allows the user to assess the modification of flight 567 trajectories generating different proposals and calculating the traffic complexity of those proposals. A 568 warning will be provided if the what-if proposal overload external sectors.

- 569 The functions involved specifically in the what-if trajectory functionality are:
- Control process: To control the generation of the user what-if and the data interchanged with 571 the FDP.
- FDP: To process the information of flight plans and what-if trajectories generated by the user.
- Storage: To storage and deliver the flight plans information and the what-if flight calculated by the FDP function.
 - HMI: It allows the user to input the information related with the trajectory what-if he/she wants to evaluate and it displays the traffic complexity calculated for the what-if proposals. It also provides access to the set of predefined what-if trajectory actions.
- 577 578

575

576

579 Measurement complexity functionality:

founding members



Avenue de Cortenbergh 100 | B -1000 Bruxelles www.sesarju.eu

- 580 The sub-system calculates the traffic complexity based on real traffic information by means of the following functions: 581
- Control process: To control the global process and the data interchange between modules. 582 •
- Storage: To store all the relevant information, e.g. flight plans, predicted workload matrixes, 583 . real flight data and the controller commands. 584
- Algorithmic WL calculation: To compute the traffic complexity based on real traffic data and 585 586 the algorithmic approach.
- Measure WL calculation: To compute the traffic complexity based on real traffic data and the 587 588 cognitive channels approach.
- 589 HMI: To display the results of the measurement processes and manage the user inputs. •
- 590

Assessment and measurement complexity Comparison functionality: 591

592 The sub-system recovers prediction and measurement complexity data from a user specified time interval and compares them showing the differences to the user in a dedicated HMI window. This 593 594 functionality is performed offline using the following functions:

- 595 Control process: To control the global process and the data interchange between modules.
- 596 Storage: To recover the predicted and measured traffic information of the time interval • 597 selected by the user.
- 598 HMI: To display the results of the comparison processes on a specific window and manage • 599 the user inputs.
- 600

Sectorization optimization functionality: 601

The sub-system provides a set of sector configuration proposals using an optimization algorithm 602 603 according to a set of constraints selected by the user and predefined criteria.

The sub-system uses a specific function "sector optimizer" to generate those optimal sector 604 605 configuration proposals and the results are shown on the HMI.

606

609

620

621

2.6.2 Functional analysis 607

608 More detailed information of the functions is described in the following sub-sections.

2.6.2.1 Control process 610

This function controls the global process and the interaction between functions to provided the 611 functionalities (capabilities) described in the section 2.3. 612

2.6.2.2 FDP 613

FDP generates the "4D Trajectories" from the input data, either flight plans received from operational 614 615 system or EFDs from CFMU. At the same time this module calculates the predicted conflicts for flight trajectories and provides the sub-system with the list of flight in conflict and time and sector related 616

- information. 617
- 618 This function receives the following input data:

www.sesarju.eu

- 619 Flight plan information. •
 - Sectorization plan. •
 - What-if trajectory. •

founding members

properly acknowledged

Avenue de Cortenbergh 100 | B -1000 Bruxelles

©SESAR JOINT UNDERTAKING, 2015. Created by Indra and ENAIRE for the SESAR Joint Undertaking within the frame of the SESAR Programme co-financed by the EU and EUROCONTROL. Reprint with approval of publisher and the source

23 of 71

Project Number 10.08.01 D18 - Step 1 final Technical Specification

622

624

623 This function provides the following output data:

- 4D trajectories.
 - Conflicts information.

625 626

627

628 **2.6.2.3 Storage**

629 This function records the calculated workload matrixes, additional complexity indicators (i.e.

- 630 occupancy and entry rate) and the used sectorization plan on a suitable media. The module will
- recover the information for processing on prediction and measurement processes and presentation on the HMI.
- 633 **2.6.2.4 HMI**

HMI tackles with the presentation of all the relevant information to the user on the different sub system modes and processes. Moreover it is the sub-system input source receiving the user reactions
 and commands.

- 637 HMI presents the user the following data:
- Workload matrixes predicted/measured/what-if.
- Additional complexity indicators predicted/measured/what-if.
- Flight information.
- Load warning.
- Ranked Sector configuration list (Optimization list).
- 644 User provides the system the following input data through the HMI:
 - User commands.
- Sector configuration what-if.
- Optimization process parameters.
 - Trajectory what-if.
- Configuration parameters.
- 650

648

643

645

651 **2.6.2.5 Sector - Optimizer**

The sector optimizer uses an optimization algorithm to search the optimal solution for an imbalance situation by proposing a list of sector configurations. In order to rank the list of predefined sector configurations approved by the local authority, the sub-system takes into account the following parameters:

- Indicators:
- 656 657 658

659

660

661

662

663 664

665

666

667

668

669

- Indicators:
 Complexity Indicators: executive
 - Complexity Indicators: executive controller workload, entry rate and occupancy.
- Constraints:
 - Maximum number of Operational sector.
 - Major/Minor transitions (limit of number of sector changed in a new sectorization).
 - Minimum sectorization time: to avoid continuous changes of sectorization.
- Criteria to range the solution proposals:
 - To obtain the minimum overload peak.
 - To obtain a balanced load over all the sectors.
 - To minimize the global overload.
 - Minimum number of operational sector activated.

670 Complexity indicators, constrains and criteria to be used by the optimization algorithm can be 671 selected/deselected to obtain different types of solution proposals.

founding members

Avenue de Cortenbergh 100 | B -1000 Bruxelles
 www.sesarju.eu

672

673 **2.6.2.6 Control events generation**

This function generates the control events required for the Cognitive and additional complexity
indicators calculations. Those control events are calculated based on flight plan information.
This function receives the following input data:

- Flight plan information.
- Sectorization plan.
- 678 679 680

682

683

677

This function provides the following output data:

- Control events.
 - Flight numbers in sector.
- 684 2.6.2.7 Algorithmic WL calculation
- 685 This function computes the executive controller workload base on the algorithmic approach.
- 686 This function receives the following input data:
- Flight plan information.
- 688 This module provides the following output data:
- Workload matrix.
- 690

691 **2.6.2.8 Cognitive WL calculation**

The Cognitive WL calculation functionality is performed by the Workload (WL) calculator module
 which calculates the WL required per sector from a set of gathered control events that would have to
 be done by a controller to ensure minimal separations.

695

This function is oriented to perform workload calculations based on the control events generated by
 FTS or directly by the sub-system from predicted or real trajectories and on mental models that
 estimates the impact of the cognitive channels demanded in each controlling action.

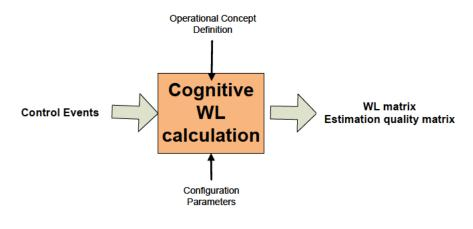
- 699
- The function receives the following input data:
- Control events per ATC Controller and Sector.
- The function provides the following output data:
- WL Matrix per ATC Controller and Sector.
- In order to configure the function behaviour several parameters can be set, they can be classified intwo types:
- Configuration Parameters.
- Operational Concept: Parameters that are set off-line through some configuration files
 oriented to the modelling of the controller activity.
- The figure below summarizes the inputs required by the function as well as the outputs provided:
- 710

founding members



properly acknowledged

Avenue de Cortenbergh 100 | B -1000 Bruxelles www.sesariu.eu



711 712

Figure 7: Cognitive approach main data flows

713 714

715 2.6.2.9 Additional complexity indicators calculation

- 716 This function receives as input the Control events associated to a sector during a certain period as
- 717 well as the number of flights already in the sector at the beginning of the period.
- The function provides occupancy and entry rate based on the occurrence of the Control Events
- 719 associated to the flight assumption and release.





721 722 723

Figure 8: Additional complexity indicators function

724

731

741

744

745

725 2.6.2.10 FTS, Cognitive WL calculation and additional complexity 726 indicators

This function calculates the Workload matrixes and additional complexity indicators (i.e. occupancy
 and entry rate) per sector for all the predefined sector configurations, improving the trajectory
 prediction through the pre-simulation of the predicted flight plans taking into account a very detailed
 description of aircraft performances and the resolution of potential conflicts.

732 The function is performed by a module that integrates:

- A fast time simulator (FTS) integrated within the module in such a way that from the predicted
 traffic demand and the set of predefined sector configurations, it generates a set of Control
 Events that will demand resources from the airspace controller.
- A WL Calculator that delivers the WL Matrix (with the estimation quality associated) per sector
 to all the predefined sector configurations based on the control events generated by the FTS
 and on mental models that consider two types of workload sources: temporal and cognitive.
- A WL Factors module that provides additional complexity indicators (i.e. occupancy and entry rate).

742 The function requires the following inputs:

- 743 4D Predicted Trajectories.
 - List with all the predefined Sector Configurations.

founding members

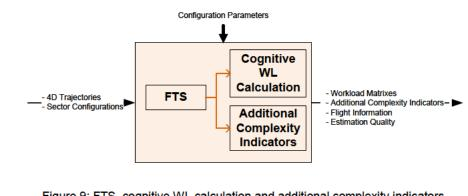
 Avenue de Cortenbergh 100 | B -1000 Bruxelles www.sesarju.eu

Project Number 10.08.01 D18 - Step 1 final Technical Specification

- 746 The function provides the following outputs:
- 747 Workload Matrix per sector for all the predefined sector configurations.
- 748 WL Matrix quality estimator.
- 749 Additional complexity indicators: Occupancy and entry rate.
- 750 Specific information related to the flights in this sector including "aircraft workload 751 contribution".
- 752

755 756

753 754 The figure below summarizes the inputs required by the function as well as the outputs provided:



757 758 759

760

Figure 9: FTS, cognitive WL calculation and additional complexity indicators

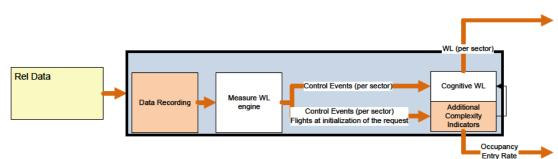
761

2.6.2.11 Measure WL and additional complexity indicators 762

763 This function gathers the real control actions performed by the controller to ensure the minimal 764 separation provision between aircrafts based on the recorded real data. 765

766 The following figure represents main internal functions modules and data flows.

767



768 769 770

- Figure 10: Measure WL function
- 771 This function detects and processes ATCO actions from the sub-system data recording and voice 772 communications and translates them into control events which are provided to the modules that will 773 calculate de complexity indicators.
- 774

2.7 Service View 775

776 N/A

founding members

Avenue de Cortenbergh 100 | B -1000 Bruxelles www.sesarju.eu

777 3 Functional block Functional and non-Functional 778 Requirements

The following subsection will described the functional and non functional requirements of the whole complexity assessment and resolution sub-system related with the functionalities described in the previous sections.

782 3.1 Capabilities

783 3.1.1 Traffic Complexity Assessment Requirements

- 784 This sub-section describes the requirements related with the "prediction" functionality.
- 785

Identifier	REQ-10.08.01-TS-1110.0010
Requirement	The system shall compute the complexity of the air traffic situation related to a sector configuration plan based on flight plan data received from the operational environment.
Title	Traffic complexity assessment.
Status	<validated></validated>
Rationale	The main functionality of the system is the prediction of traffic complexity.
Category	<functional></functional>
Validation Method	
Verification Method	<test></test>

786

787 [REQ Trace]

[REQ]

Relationship	Linked Element Type	Identifier	Compliance
<applies to=""></applies>	<operational area="" focus=""></operational>	OFA05.03.04	N/A
<allocated_to></allocated_to>	<functional block=""></functional>	Local Traffic Complexity Mgt(LTCM)	N/A
<satisfies></satisfies>	<enabler></enabler>	NIMS-37	<partial></partial>
<satisfies></satisfies>	<atms requirement=""></atms>	REQ-04.07.01-OSED-0001.0003	<full></full>
<satisfies></satisfies>	<atms requirement=""></atms>	REQ-04.07.01-OSED-0001.0017	< Partial>
<satisfies></satisfies>	<atms requirement=""></atms>	REQ-04.07.01-OSED-0003.0001	<full></full>
<satisfies></satisfies>	<atms requirement=""></atms>	REQ-04.07.01-OSED-0005.0002	<full></full>
<satisfies></satisfies>	<atms requirement=""></atms>	REQ-04.07.01-OSED-REL5.0015	<full></full>
<satisfies></satisfies>	<atms requirement=""></atms>	REQ-04.07.01-SPR-2000.0050	< Partial>
<satisfies></satisfies>	<atms requirement=""></atms>	REQ-04.07.01-SPR-CAP1.0010	< Partial>
<satisfies></satisfies>	<atms requirement=""></atms>	REQ-04.07.01-SPR-CEFF.0010	< Partial>

788 789

790

[REQ] Identifier REQ-10.08.01-TS-1110.0020 The system shall calculate the complexity prediction based on the actual Requirement sector configuration or what-if sector configuration. Title Actual and what-if sectorization. <Validated> Status The complexity prediction can be calculated for the actual sector Rationale configuration updated by the online system or for a what-if sector configuration proposed by the user. Category <Functional> Validation Method Verification Method <Test>

791

792 [REQ Trace]

[]			
Relationship	Linked Element Type	Identifier	Compliance
<applies to=""></applies>	<operational area="" focus=""></operational>	OFA05.03.04	N/A
<allocated to=""></allocated>	<functional block=""></functional>	Local Traffic Complexity Mgt(LTCM)	N/A
founding members			



Avenue de Cortenbergh 100 | B -1000 Bruxelles www.sesariu.eu

Edition 00.02.00

<satisfies></satisfies>	<enabler></enabler>	NIMS-37	<partial></partial>
<satisfies></satisfies>	<atms requirement=""></atms>	REQ-04.07.01-OSED-0001.0003	<partial></partial>
<satisfies></satisfies>	<atms requirement=""></atms>	REQ-04.07.01-OSED-0001.0011	<partial></partial>
<satisfies></satisfies>	<atms requirement=""></atms>	REQ-04.07.01-OSED-REL5.0015	<full></full>
<satisfies></satisfies>	<atms requirement=""></atms>	REQ-04.07.01-SPR-2000.0050	< Partial>
<satisfies></satisfies>	<atms requirement=""></atms>	REQ-04.07.01-SPR-CAP1.0010	< Partial>
<satisfies></satisfies>	<atms requirement=""></atms>	REQ-04.07.01-SPR-CEFF.0010	< Partial>

793 794

[REQ] 795

Identifier	REQ-10.08.01-TS-1110.0030
Requirement	The system shall handle the capacity thresholds of the ATC sectors.
Title	ATC sector capacity.
Status	<validated></validated>
Rationale	ATC sector capacity threshold can be modified to reflect the maximum, normal o minimum values of the capacity that each sector can assume.
Category	<functional></functional>
Validation Method	
Verification Method	<test></test>

796

797 [REQ Trace]

Relationship	Linked Element Type	Identifier	Compliance
<applies_to></applies_to>	<operational area="" focus=""></operational>	OFA05.03.04	N/A
<allocated_to></allocated_to>	<functional block=""></functional>	Local Traffic Complexity Mgt(LTCM)	N/A
<satisfies></satisfies>	<enabler></enabler>	NIMS-37	<partial></partial>
<satisfies></satisfies>	<atms requirement=""></atms>	REQ-04.07.01-OSED-0001.0007	<partial></partial>
<satisfies></satisfies>	<atms requirement=""></atms>	REQ-04.07.01-OSED-0001.0008	<full></full>

798

799 800

[REQ]		
Identifier	REQ-10.08.01-TS-1110.0040	
Requirement	nent The system shall take into account the military areas to calculate the traffic complexity.	
Title	Military areas	
Status	<validated></validated>	
Rationale	The complexity prediction has to use the military areas.availability to perform the traffic complexity estimations.	
Category	<functional></functional>	
Validation Method		
Verification Method	<test></test>	

801

802 **IREQ** Tracel

Relationship	Linked Element Type	Identifier	Compliance
<applies_to></applies_to>	<operational area="" focus=""></operational>	OFA05.03.04	N/A
<allocated to=""></allocated>	<functional block=""></functional>	Local Traffic Complexity Mgt(LTCM)	N/A
<satisfies></satisfies>	<enabler></enabler>	NIMS-37	<partial></partial>
<satisfies></satisfies>	<atms requirement=""></atms>	REQ-04.07.01-OSED-0002.0004	<partial></partial>
<satisfies></satisfies>	<atms requirement=""></atms>	REQ-04.07.01-INTEROP-0001.0001	<partial></partial>

803

804

805

[REQ]		
Identifier	REQ-10.08.01-TS-1110.0050	
Requirement	The system shall calculate the complexity of the air traffic within a look- ahead time horizon from 15 to 180 minutes (configurable) based on predicted data coming from external source.	
Title	Look ahead time horizon.	
Status	<validated></validated>	
Rationale	Air traffic complexity will be calculate during the time interval defined by the time horizon.	

founding members



Avenue de Cortenbergh 100 | B -1000 Bruxelles

www.sesarju.eu

29 of 71

Category	<functional></functional>
Validation Method	
Verification Method	<test></test>

806 807

[REQ Trace] Relationship	Linked Element Type	Identifier	Compliance
<applies_to></applies_to>	<operational area="" focus=""></operational>	OFA05.03.04	N/A
<allocated to=""></allocated>	<functional block=""></functional>	Local Traffic Complexity Mgt(LTCM)	N/A
<satisfies></satisfies>	<enabler></enabler>	NIMS-37	<partial></partial>
<satisfies></satisfies>	<atms requirement=""></atms>	REQ-04.07.01-OSED-0001.0012	<partial></partial>
<satisfies></satisfies>	<atms requirement=""></atms>	REQ-04.07.01-OSED-0001.0016	<full></full>
<satisfies></satisfies>	<atms requirement=""></atms>	REQ-04.07.01-OSED-0005.0005	<full></full>
<satisfies></satisfies>	<atms requirement=""></atms>	REQ-04.07.01-SPR-2000.0050	< Partial>
<satisfies></satisfies>	<atms requirement=""></atms>	REQ-04.07.01-SPR-CAP1.0010	< Partial>
<satisfies></satisfies>	<atms requirement=""></atms>	REQ-04.07.01-SPR-CEFF.0010	< Partial>

808

809

810

[REQ]	
Identifier	REQ-10.08.01-TS-1110.0060
Requirement	The system shall calculate the complexity of the air traffic taking into account the time granularity specified by the user.
Title	Time granularity.
Status	<validated></validated>
Rationale	The complexity calculation can be performed with different accuracy depending on the time granularity defined by the user.
Category	< Validated >
Validation Method	
Verification Method	<test></test>

811

IREO Tracel 812

Relationship	Linked Element Type	Identifier	Compliance
<applies to=""></applies>	<operational area="" focus=""></operational>	OFA05.03.04	N/A
<allocated_to></allocated_to>	<functional block=""></functional>	Local Traffic Complexity Mgt(LTCM)	N/A
<satisfies></satisfies>	<enabler></enabler>	NIMS-37	<partial></partial>
<satisfies></satisfies>	<atms requirement=""></atms>	REQ-04.07.01-OSED-0001.0002	<partial></partial>
<satisfies></satisfies>	<atms requirement=""></atms>	REQ-04.07.01-OSED-0001.0015	<full></full>

813

814

[REQ] 815

Identifier	REQ-10.08.01-TS-1110.0070		
Requirement	The system shall compute traffic complexity according to different approaches: 1 Calculation based on Fast simulation and Cognitive Channels.		
	2 Calculation based on trajectory prediction and Algorithmic formula.		
	3 Calculation based on trajectory prediction and Cognitive channels.		
Title	Approaches for complexity calculation.		
Status	<validated></validated>		
Rationale	The different approaches are used to compare the results of different methods to estimate the workload.		
Category	<functional></functional>		
Validation Method			
Verification Method	<test></test>		

816

IREQ Tracel 817

[NEW Have]			
Relationship	Linked Element Type	Identifier	Compliance
<applies to=""></applies>	<operational area="" focus=""></operational>	OFA05.03.04	N/A
<allocated_to></allocated_to>	<functional block=""></functional>	Local Traffic Complexity Mgt(LTCM)	N/A
<satisfies></satisfies>	<enabler></enabler>	NIMS-37	<partial></partial>
<satisfies></satisfies>	<atms requirement=""></atms>	REQ-04.07.01-OSED-0001.0014	<partial></partial>
<satisfies></satisfies>	<atms requirement=""></atms>	REQ-04.07.01-OSED-0001.0018	<full></full>

founding members

Avenue de Cortenbergh 100 | B -1000 Bruxelles

www.sesarju.eu

30 of 71

<satisfies></satisfies>	<atms requirement=""></atms>	REQ-04.07.01-SPR-2000.0060	< Partial>
<satisfies></satisfies>	<atms requirement=""></atms>	REQ-04.07.01-SPR-CAP1.0010	< Partial>
<satisfies></satisfies>	<atms requirement=""></atms>	REQ-04.07.01-SPR-CEFF.0010	< Partial>

818 819

820

[REQ] Identifier REQ-10.08.01-TS-1110.0075 The system shall calculate individual flight contribution to the global Requirement complexity figure. Title Flight contribution to Complexity. Status <Validated> The system calculates the individual contribution to the complexity to ease Rationale the identification of the flights that contribute more to the traffic complexity. Category <Functional> Validation Method Verification Method <Test>

821 822

2	[REQ Trace]			
	Relationship	Linked Element Type	Identifier	Compliance
	<applies_to></applies_to>	<operational area="" focus=""></operational>	OFA05.03.04	N/A
	<allocated to=""></allocated>	<functional block=""></functional>	Local Traffic Complexity Mgt(LTCM)	N/A
	<satisfies></satisfies>	<enabler></enabler>	NIMS-37	<partial></partial>
	<satisfies></satisfies>	<atms requirement=""></atms>	REQ-04.07.01-OSED-0001.0013	<full></full>
	<satisfies></satisfies>	<atms requirement=""></atms>	REQ-04.07.01-OSED-REL5.0001	<full></full>

823

824

825

[REQ]	
Identifier	REQ-10.08.01-TS-1110.0080
Requirement	The system shall perform the complexity prediction based on the flight
	trajectory information and the sectorization plan.
Title	Complexity prediction based on trajectories and sectorization plan.
Status	<validated></validated>
Rationale	Flight trajectories and sectorization plan are the main input information to
	predict the traffic complexity.
Category	<functional></functional>
Validation Method	
Verification Method	<test></test>

826

827 [REQ Trace]

Relationship	Linked Element Type	Identifier	Compliance
<applies to=""></applies>	<operational area="" focus=""></operational>	OFA05.03.04	N/A
<allocated_to></allocated_to>	<functional block=""></functional>	Local Traffic Complexity Mgt(LTCM)	N/A
<satisfies></satisfies>	<enabler></enabler>	NIMS-37	<partial></partial>
<satisfies></satisfies>	<atms requirement=""></atms>	REQ-04.07.01-OSED-0001.0003	<full></full>
<satisfies></satisfies>	<atms requirement=""></atms>	REQ-04.07.01-OSED-0003.0001	<full></full>
<satisfies></satisfies>	<atms requirement=""></atms>	REQ-04.07.01-SPR-2000.0030	< Partial>
<satisfies></satisfies>	<atms requirement=""></atms>	REQ-04.07.01-SPR-2000.0040	< Partial>

828

829

830 [REQ]

[=~]	
Identifier	REQ-10.08.01-TS-1110.0090
Requirement	The system shall use flight trajectory conflict information to perform the complexity prediction.
Title	Conflict information to calculate traffic complexity.
Status	<validated></validated>
Rationale	Information about conflicts on flight trajectories is used to improve the accuracy of the traffic complexity calculation.
Category	<functional></functional>
Validation Method	

founding members



Avenue de Cortenbergh 100 | B -1000 Bruxelles

www.sesarju.eu

31 of 71

<Test>

831

Verification Method

832

[REQ Trace]			
Relationship	Linked Element Type	Identifier	Compliance
<applies_to></applies_to>	<operational area="" focus=""></operational>	OFA05.03.04	N/A
<allocated to=""></allocated>	<functional block=""></functional>	Local Traffic Complexity Mgt(LTCM)	N/A
<satisfies></satisfies>	<enabler></enabler>	NIMS-37	<partial></partial>
<satisfies></satisfies>	<atms requirement=""></atms>	REQ-04.07.01-OSED-0001.0018	<partial></partial>
<satisfies></satisfies>	<atms requirement=""></atms>	REQ-04.07.01-OSED-0003.0001	<partial></partial>
<satisfies></satisfies>	<atms requirement=""></atms>	REQ-04.07.01-OSED-REL5.0015	<partial></partial>

833

834

835 [REQ]

Identifier	REQ-10.08.01-TS-1110.0100
Requirement	The system shall calculate the prediction of the traffic complexity based on
	controller workload and complexity indicators.
Title	Prediction complexity indicators.
Status	<validated></validated>
Rationale	The complexity indicators used for the complexity prediction will be
	Occupancy and Entry rate, moreover the controller workload will be
	calculated as well to improve the accuracy of the traffic complexity
	prediction.
Category	<functional></functional>
Validation Method	
Verification Method	<test></test>

836

837 [REQ Trace]

Relationship	Linked Element Type	Identifier	Compliance
<applies_to></applies_to>	<operational area="" focus=""></operational>	OFA05.03.04	N/A
<allocated_to></allocated_to>	<functional block=""></functional>	Local Traffic Complexity Mgt(LTCM)	N/A
<satisfies></satisfies>	<enabler></enabler>	NIMS-37	<partial></partial>
<satisfies></satisfies>	<atms requirement=""></atms>	REQ-04.07.01-OSED-0001.0006	<partial></partial>
<satisfies></satisfies>	<atms requirement=""></atms>	REQ-04.07.01-OSED-0001.0018	<full></full>
<satisfies></satisfies>	<atms requirement=""></atms>	REQ-04.07.01-OSED-0002.0002	< Partial>
<satisfies></satisfies>	<atms requirement=""></atms>	REQ-04.07.01-SPR-2000.0060	< Partial>

838

839

840 [REQ]

Identifier	REQ-10.08.01-TS-1110.0110
Requirement	The system shall store the complexity prediction in a suitable media to perform further analysis.
Title	Prediction complexity storage.
Status	<validated></validated>
Rationale	The complexity prediction will be stored so that the user can analyse them in further phases.
Category	<functional></functional>
Validation Method	
Verification Method	<test></test>

841

842 [REQ Trace]

	Links of Element Trues	lalan tifi an	Compliance
Relationship	Linked Element Type	Identifier	Compliance
<applies to=""></applies>	<operational area="" focus=""></operational>	OFA05.03.04	N/A
<allocated_to></allocated_to>	<functional block=""></functional>	Local Traffic Complexity Mgt(LTCM)	N/A
<satisfies></satisfies>	<enabler></enabler>	NIMS-37	<partial></partial>
<satisfies></satisfies>	<atms requirement=""></atms>	REQ-04.07.01-OSED-0005.0007	<full></full>
<satisfies></satisfies>	<atms requirement=""></atms>	REQ-04.07.01-OSED-REL5.0013	<full></full>
<satisfies></satisfies>	<atms requirement=""></atms>	REQ-04.07.01-SPR-2020.0020	<full></full>

843

844

845 [REQ]

founding members

Avenue de Cortenbergh 100 | B -1000 Bruxelles

www.sesarju.eu

©SESAR JOINT UNDERTAKING, 2015. Created by Indra and ENAIRE for the SESAR Joint Undertaking within the frame of the SESAR Programme co-financed by the EU and EUROCONTROL. Reprint with approval of publisher and the source properly acknowledged

32 of 71

Identifier	REQ-10.08.01-TS-1110.0120
Requirement	The system shall provide the same input data for all complexity calculation
	approaches.
Title	Identical traffic data for the complexity calculation modules.
Status	<validated></validated>
Rationale	The different complexity approaches will be able to be compared since they compute traffic complexity based in the same input data.
Category	<functional></functional>
Validation Method	
Verification Method	<test></test>

846

847	o	4	7
-----	---	---	---

Relationship	Linked Element Type	Identifier	Compliance
<applies to=""></applies>	<operational area="" focus=""></operational>	OFA05.03.04	N/A
<allocated to=""></allocated>	<functional block=""></functional>	Local Traffic Complexity Mgt(LTCM)	N/A
<satisfies></satisfies>	<enabler></enabler>	NIMS-37	<partial></partial>
<satisfies></satisfies>	<atms requirement=""></atms>	REQ-04.07.01-OSED-0001.0014	<partial></partial>
<satisfies></satisfies>	<atms requirement=""></atms>	REQ-04.07.01-OSED-0005.0002	<partial></partial>
<satisfies></satisfies>	<atms requirement=""></atms>	REQ-04.07.01-OSED-0005.0006	< Partial>

848

849

850

[REQ]	
Identifier	REQ-10.08.01-TS-1110.0130
Requirement	The system shall start the complexity calculation triggered by a calculation request produced each certain time interval (configurable).
Title	Calculation request trigger time.
Status	<validated></validated>
Rationale	The system requests the complexity calculation to the complexity calculator modules each defined time interval in order to provide them the same input data.
Category	<functional></functional>
Validation Method	
Verification Method	<test></test>

851

852 [REQ Trace]

[NEW HACE]			
Relationship	Linked Element Type	Identifier	Compliance
<applies to=""></applies>	<operational area="" focus=""></operational>	OFA05.03.04	N/A
<allocated to=""></allocated>	<functional block=""></functional>	Local Traffic Complexity Mgt(LTCM)	N/A
<satisfies></satisfies>	<enabler></enabler>	NIMS-37	<partial></partial>
<satisfies></satisfies>	<atms requirement=""></atms>	REQ-04.07.01-SPR-0001.0050	<full></full>

853 854

855

[REQ]	
Identifier	REQ-10.08.01-TS-1110.0140
Requirement	The system shall provide with the quality of the prediction for the complexity calculation.
Title	Information quality.
Status	<validated></validated>
Rationale	The system calculates the information quality used in the complexity calculation.
Category	<functional></functional>
Validation Method	
Verification Method	<test></test>

856 857

[REQ Trace]

Linked Element Type	Identifier	Compliance
<operational area="" focus=""></operational>	OFA05.03.04	N/A
<functional block=""></functional>	Local Traffic Complexity Mgt(LTCM)	N/A
<enabler></enabler>	NIMS-37	<partial></partial>
	<operational area="" focus=""> <functional block=""></functional></operational>	<operational area="" focus=""> OFA05.03.04 <functional block=""> Local Traffic Complexity Mgt(LTCM)</functional></operational>

founding members



Avenue de Cortenbergh 100 | B -1000 Bruxelles

www.sesarju.eu

33 of 71

<satisfies></satisfies>	<atms requirement=""></atms>	REQ-04.07.01-OSED-0001.0002	<partial></partial>
<satisfies></satisfies>	<atms requirement=""></atms>	REQ-04.07.01-OSED-0001.0003	<partial></partial>

858

859

860

[REQ]	
Identifier	REQ-10.08.01-TS-1110.0150
Requirement	The system shall generate alerts when the complexity indicator values exceed specified thresholds.
Title	Alerts of overload.
Status	<validated></validated>
Rationale	The system will warn the user when the complexity of the air traffic
	surpasses the thresholds specified for the ATC area.
Category	<functional></functional>
Validation Method	
Verification Method	<test></test>

861

862 [RI

[REQ Trace]			
Relationship	Linked Element Type	Identifier	Compliance
<applies_to></applies_to>	<operational area="" focus=""></operational>	OFA05.03.04	N/A
<allocated_to></allocated_to>	<functional block=""></functional>	Local Traffic Complexity Mgt(LTCM)	N/A
<satisfies></satisfies>	<enabler></enabler>	NIMS-37	<partial></partial>
<satisfies></satisfies>	<atms requirement=""></atms>	REQ-04.07.01-OSED-0001.0009	<full></full>
<satisfies></satisfies>	<atms requirement=""></atms>	REQ-04.07.01-OSED-0001.0010	<partial></partial>
<satisfies></satisfies>	<atms requirement=""></atms>	REQ-04.07.01-SPR-2000.0010	<full></full>
<satisfies></satisfies>	<atms requirement=""></atms>	REQ-04.07.01-SPR-2000.0070	<full></full>

863 864

3.1.2 Traffic Complexity Measurement Requirements

866 This sub-section describes the requirements related with the "measurement" functionality.

867

[REQ]

Identifier	REQ-10.08.01-TS-1120.0010	
Requirement	The system shall measure the air traffic complexity based on the recorded	
	real traffic data and sectorization plan.	
Title	Measurement of air traffic complexity.	
Status	<validated></validated>	
Rationale	The data recorded during the real operation are used to measure the traffic	
	complexity.	
Category	<functional></functional>	
Validation Method		
Verification Method	<test></test>	

868 869

[REQ Trace] Relationship Linked Element Type Identifier Compliance <APPLIES TO> <Operational Focus Area> OFA05.03.04 N/A <ALLOCATED TO> <Functional block> Local Traffic Complexity Mgt(LTCM) N/A <SATISFIES> <Enabler> NIMS-37 <Partial> <SATISFIES> <ATMS Requirement> REQ-04.07.01-OSED-0001.0002 <Partial> <SATISFIES> <ATMS Requirement> REQ-04.07.01-OSED-0001.0011 <Partial> <SATISFIES> <ATMS Requirement> REQ-04.07.01-SPR-2000.0050 <Partial> REQ-04.07.01-INTEROP-0001.0001 <SATISFIES> <ATMS Requirement> <Partial>

870

871

872 [REQ]

Identifier	REQ-10.08.01-TS-1120.0020
Requirement	The system shall measure the traffic complexity using the workload and suitable complexity indicators.
Title	Measurement complexity indicators.

founding members

<u>en 6</u>

Avenue de Cortenbergh 100 | B -1000 Bruxelles

www.sesarju.eu

34 of 71

Status	<validated></validated>
Rationale	 The complexity indicators used for the complexity measurement are the same as the used in the prediction functionality: Occupancy. Entry rate. This approach provides a straight way to compare the prediction and the measurement calculations.
Category	<functional></functional>
Validation Method	
Verification Method	<test></test>

873

874	[
874	L

Relationship	Linked Element Type	Identifier	Compliance
<applies to=""></applies>	<operational area="" focus=""></operational>	OFA05.03.04	N/A
<allocated to=""></allocated>	<functional block=""></functional>	Local Traffic Complexity Mgt(LTCM)	N/A
<satisfies></satisfies>	<enabler></enabler>	NIMS-37	<partial></partial>
<satisfies></satisfies>	<atms requirement=""></atms>	REQ-04.07.01-OSED-0001.0006	<full></full>
<satisfies></satisfies>	<atms requirement=""></atms>	REQ-04.07.01-OSED-0001.0018	<full></full>
<satisfies></satisfies>	<atms requirement=""></atms>	REQ-04.07.01-SPR-CAP1.0010	< Partial>
<satisfies></satisfies>	<atms requirement=""></atms>	REQ-04.07.01-SPR-CEFF.0010	< Partial>

875

876

877 [REQ]

REQ-10.08.01-TS-1120.0030
The system shall use the actual sector configuration used in the operational environment to calculate the complexity measurement.
Measurement complexity on actual sectorization.
<validated></validated>
The complexity measurement is calculate on the actual sectorization used in the operational environment.
<functional></functional>
<test></test>

878

879 [REQ Trace]

[REQ]

Relationship	Linked Element Type	Identifier	Compliance
<applies to=""></applies>	<operational area="" focus=""></operational>	OFA05.03.04	N/A
<allocated to=""></allocated>	<functional block=""></functional>	Local Traffic Complexity Mgt(LTCM)	N/A
<satisfies></satisfies>	<enabler></enabler>	NIMS-37	<partial></partial>
<satisfies></satisfies>	<atms requirement=""></atms>	REQ-04.07.01-OSED-0001.0019	<full></full>
<satisfies></satisfies>	<atms requirement=""></atms>	REQ-04.07.01-OSED-0005.0001	<partial></partial>
<satisfies></satisfies>	<atms requirement=""></atms>	REQ-04.07.01-OSED-REL5.0015	<partial></partial>
<satisfies></satisfies>	<atms requirement=""></atms>	REQ-04.07.01-INTEROP-0001.0001	<partial></partial>

880

881

882

Identifier	REQ-10.08.01-TS-1120.0040
Requirement	The system shall calculate the measured traffic complexity by means of
	different calculation approaches (cognitive and algorithmic).
Title	Different measurement approaches.
Status	<validated></validated>
Rationale	The complexity of the real situation is calculated by using different calculation approaches (cognitive and algorithmic). This method provides a way to compare different algorithms for complexity calculation.
Category	<functional></functional>
Validation Method	
Verification Method	<test></test>

883

founding members



Avenue de Cortenbergh 100 | B -1000 Bruxelles www.sesarju.eu

35 of 71

Edition 00.02.00

884 [REQ Trace]

Relationship	Linked Element Type	Identifier	Compliance
<applies to=""></applies>	<operational area="" focus=""></operational>	OFA05.03.04	N/A
<allocated to=""></allocated>	<functional block=""></functional>	Local Traffic Complexity Mgt(LTCM)	N/A
<satisfies></satisfies>	<enabler></enabler>	NIMS-37	<partial></partial>
<satisfies></satisfies>	<atms requirement=""></atms>	REQ-04.07.01-OSED-0001.0014	<partial></partial>
<satisfies></satisfies>	<atms requirement=""></atms>	REQ-04.07.01-OSED-0001.0018	<full></full>
<satisfies></satisfies>	<atms requirement=""></atms>	REQ-04.07.01-SPR-2000.0060	<partial></partial>

885

886

887	[REQ]
001	

Identifier	REQ-10.08.01-TS-1120.0050
Requirement	The system shall recover the recorded real air traffic data and calculates the workload and complexity indicators.
Title	Calculation of workload and complexity indicator using real traffic data.
Status	<validated></validated>
Rationale	The system can calculate and provide the user with the real traffic complexity based on the real recorded data.
Category	<functional></functional>
Validation Method	
Verification Method	<test></test>

888

889 [REQ Trace]

Relationship	Linked Element Type	Identifier	Compliance
<applies_to></applies_to>	<operational area="" focus=""></operational>	OFA05.03.04	N/A
<allocated to=""></allocated>	<functional block=""></functional>	Local Traffic Complexity Mgt(LTCM)	N/A
<satisfies></satisfies>	<enabler></enabler>	NIMS-37	<partial></partial>
<satisfies></satisfies>	<atms requirement=""></atms>	REQ-04.07.01-OSED-0005.0007	<full></full>
<satisfies></satisfies>	<atms requirement=""></atms>	REQ-04.07.01-OSED-REL5.0013	<full></full>
<satisfies></satisfies>	<atms requirement=""></atms>	REQ-04.07.01-SPR-2020.0020	<full></full>
<satisfies></satisfies>	<atms requirement=""></atms>	REQ-04.07.01-INTEROP-0001.0001	<partial></partial>

890

891

3.1.3 Assessment and Measurement Complexity Comparison Requirements

This sub-section describes the requirements related with the "assessment and measurement complexity comparison" functionality.

896

897 [REQ]

Identifier	REQ-10.08.01-TS-1130.0010
Requirement	The system shall provide the user a means to compare the prediction vs the
	measured traffic complexity.
Title	Prediction/measurement assessment.
Status	<validated></validated>
Rationale	The traffic prediction complexity of the tool shall be compared with the
	measured traffic complexity.
Category	<functional></functional>
Validation Method	
Verification Method	<test></test>

898

899 [REQ Trace]

Relationship	Linked Element Type	Identifier	Compliance
<applies_to></applies_to>	<operational area="" focus=""></operational>	OFA05.03.04	N/A
<allocated to=""></allocated>	<functional block=""></functional>	Local Traffic Complexity Mgt(LTCM)	N/A
<satisfies></satisfies>	<enabler></enabler>	NIMS-37	<partial></partial>
<satisfies></satisfies>	<atms requirement=""></atms>	REQ-04.07.01-OSED-0001.0003	<partial></partial>

900



Avenue de Cortenbergh 100 | B -1000 Bruxelles

www.sesarju.eu

36 of 71

901

902

[REQ]	
Identifier	REQ-10.08.01-TS-1130.0020
Requirement	The system shall recover the prediction workload matrixes stored in the "prediction" phase from the suitable media for post analysis purposes.
Title	Recover prediction matrixes for analysis.
Status	<validated></validated>
Rationale	Predicted workload matrix are recovered so the user can analyse the prediction results.
Category	<functional></functional>
Validation Method	
Verification Method	<test></test>

903

904 [R

Relationship	Linked Element Type	Identifier	Compliance
<applies to=""></applies>	<operational area="" focus=""></operational>	OFA05.03.04	N/A
<allocated to=""></allocated>	<functional block=""></functional>	Local Traffic Complexity Mgt(LTCM)	N/A
<satisfies></satisfies>	<enabler></enabler>	NIMS-37	<partial></partial>
<satisfies></satisfies>	<atms requirement=""></atms>	REQ-04.07.01-OSED-0005.0007	<partial></partial>
<satisfies></satisfies>	<atms requirement=""></atms>	REQ-04.07.01-OSED-REL5.0013	<partial></partial>
<satisfies></satisfies>	<atms requirement=""></atms>	REQ-04.07.01-SPR-2020.0020	<full></full>

905

906

907

[REQ]	
Identifier	REQ-10.08.01-TS-1130.0030
Requirement	The system shall recover the real data stored during the "prediction" phase from the suitable media, to calculate the workload and complexity indicators to be analysed by the user.
Title	Recover measured matrixes for analysis.
Status	<validated></validated>
Rationale	The real data recorded during the "prediction" phase are used to calculate the real traffic complexity.
Category	<functional></functional>
Validation Method	
Verification Method	<test></test>

908

909 [REQ Trace]

Linked Element Type	Identifier	Compliance
<operational area="" focus=""></operational>	OFA05.03.04	N/A
<functional block=""></functional>	Local Traffic Complexity Mgt(LTCM)	N/A
<enabler></enabler>	NIMS-37	<partial></partial>
<atms requirement=""></atms>	REQ-04.07.01-OSED-0005.0007	<partial></partial>
<atms requirement=""></atms>	REQ-04.07.01-OSED-0001.0006	<full></full>
<atms requirement=""></atms>	REQ-04.07.01-SPR-2020.0020	<full></full>
	 <operational area="" focus=""></operational> <functional block=""></functional> <enabler></enabler> <atms requirement=""></atms> <atms requirement=""></atms> 	<operational area="" focus=""> OFA05.03.04 <functional block=""> Local Traffic Complexity Mgt(LTCM) <enabler> NIMS-37 <atms requirement=""> REQ-04.07.01-OSED-0005.0007 <atms requirement=""> REQ-04.07.01-OSED-0001.0006</atms></atms></enabler></functional></operational>

910

911

912 [REQ]

Identifier	REQ-10.08.01-TS-1130.0040
Requirement	The system shall provide a comparison of predicted and measured air traffic complexity.
Title	Comparison of predicted and measured data.
Status	<validated></validated>
Rationale	The differences between the predicted and measured air traffic complexity should be assessed by the user to gain confidence on the prediction tools.
Category	<functional></functional>
Validation Method	
Verification Method	<test></test>

913

founding members



Avenue de Cortenbergh 100 | B -1000 Bruxelles

www.sesarju.eu

37 of 71

914 [REQ Trace]

Relationship	Linked Element Type	Identifier	Compliance
<applies to=""></applies>	<operational area="" focus=""></operational>	OFA05.03.04	N/A
<allocated to=""></allocated>	<functional block=""></functional>	Local Traffic Complexity Mgt(LTCM)	N/A
<satisfies></satisfies>	<enabler></enabler>	NIMS-37	<partial></partial>
<satisfies></satisfies>	<atms requirement=""></atms>	REQ-04.07.01-OSED-0001.0003	<partial></partial>

915 916

917 3.1.4 What-if Sectorization Requirements

- 918 This sub-section describes the requirements related with the "what-if sectorization" functionality.
- 919

920

[REQ]	
Identifier	REQ-10.08.01-TS-1140.0010
Requirement	The system shall provide to the user a means to perform what-if
	sectorization functionality.
Title	What-if sectorization functionality.
Status	<validated></validated>
Rationale	The what-if sectorization functionality helps the user to assess the impact of
	different sector configurations on the traffic complexity.
Category	<functional></functional>
Validation Method	
Verification Method	<test></test>

921

922 [REQ Trace]

Relationship	Linked Element Type	Identifier	Compliance
<applies_to></applies_to>	<operational area="" focus=""></operational>	OFA05.03.04	N/A
<allocated to=""></allocated>	<functional block=""></functional>	Local Traffic Complexity Mgt(LTCM)	N/A
<satisfies></satisfies>	<enabler></enabler>	ER ATC 92	<partial></partial>
<satisfies></satisfies>	<atms requirement=""></atms>	REQ-04.07.01-OSED-0001.0001	<full></full>
<satisfies></satisfies>	<atms requirement=""></atms>	REQ-04.07.01-OSED-0001.0011	<full></full>
<satisfies></satisfies>	<atms requirement=""></atms>	REQ-04.07.01-OSED-0001.0017	<full></full>

923

924

925 [REQ]

Identifier	REQ-10.08.01-TS-1140.0020
Requirement	The system shall allow the user to select a specific sector configuration among a list of predefined sector configuration.
Title	Predefined sectorization selection.
Status	<validated></validated>
Rationale	The what-if sectorization functionality helps the user to assess different sector configurations.
Category	<functional></functional>
Validation Method	
Verification Method	<test></test>

926

927 [REQ Trace]

Relationship	Linked Element Type	Identifier	Compliance
<applies to=""></applies>	<operational area="" focus=""></operational>	OFA05.03.04	N/A
<allocated_to></allocated_to>	<functional block=""></functional>	Local Traffic Complexity Mgt(LTCM)	N/A
<satisfies></satisfies>	<enabler></enabler>	ER ATC 92	<partial></partial>
<satisfies></satisfies>	<atms requirement=""></atms>	REQ-04.07.01-OSED-0001.0001	<full></full>

928 929

929 930

[REQ]	
Identifier	REQ-10.08.01-TS-1140.0030
Requirement	The system shall allow the user to modify the start and end time of a specific sectorization along a sectorization plan.

founding members

Avenue de Cortenbergh 100 | B -1000 Bruxelles

www.sesarju.eu

38 of 71

Title	What-if sectorization start end time.
Status	<validated></validated>
Rationale	The user can change the start and end time of a sectorization to assess the impact on the situation complexity in order to solve imbalance situations.
Category	<functional></functional>
Validation Method	
Verification Method	<test></test>

931

932 [REQ Trace]

Relationship	Linked Element Type	Identifier	Compliance
<applies to=""></applies>	<operational area="" focus=""></operational>	OFA05.03.04	N/A
<allocated_to></allocated_to>	<functional block=""></functional>	Local Traffic Complexity Mgt(LTCM)	N/A
<satisfies></satisfies>	<enabler></enabler>	ER ATC 92	<partial></partial>
<satisfies></satisfies>	<atms requirement=""></atms>	REQ-04.07.01-OSED-0001.0011	<partial></partial>
<satisfies></satisfies>	<atms requirement=""></atms>	REQ-04.07.01-OSED-0001.0017	<partial></partial>
<satisfies></satisfies>	<atms requirement=""></atms>	REQ-04.07.01-OSED-0001.0019	<partial></partial>

933

934

935

[REQ]	
Identifier	REQ-10.08.01-TS-1140.0040
Requirement	The system shall allow the user to modify off-line the standard sectorization
	to be used in the sectorization plans.
Title	Standard sectorization changes.
Status	<validated></validated>
Rationale	The user can change off-line the standard sectorization. This should be
	done by operational experts so that the result is a feasible sectorization on
	the specific ATC.
Category	<functional></functional>
Validation Method	
Verification Method	<test></test>

936

937 [REQ Trace]

Relationship	Linked Element Type	Identifier	Compliance
<applies_to></applies_to>	<operational area="" focus=""></operational>	OFA05.03.04	N/A
<allocated_to></allocated_to>	<functional block=""></functional>	Local Traffic Complexity Mgt(LTCM)	N/A
<satisfies></satisfies>	<enabler></enabler>	ER ATC 92	<partial></partial>
<satisfies></satisfies>	<atms requirement=""></atms>	REQ-04.07.01-OSED-0001.0001	<partial></partial>
<satisfies></satisfies>	<atms requirement=""></atms>	REQ-04.07.01-OSED-0001.0019	<partial></partial>

938

939

940 [REQ]

[=]	
Identifier	REQ-10.08.01-TS-1140.0050
Requirement	The system shall calculate the workload and complexity indicators of the
-	what-if sectorization selected by the user.
Title	What-if sectorization complexity calculation.
Status	<validated></validated>
Rationale	The system can calculate, under user request, the new workload and complexity indicators (occupancy, entry rate) of any what-if sectorization the user has implemented.
Category	<functional></functional>
Validation Method	
Verification Method	<test></test>

941

942 [REQ Trace]

Relationship	Linked Element Type	Identifier	Compliance
<applies to=""></applies>	<operational area="" focus=""></operational>	OFA05.03.04	N/A
<allocated_to></allocated_to>	<functional block=""></functional>	Local Traffic Complexity Mgt(LTCM)	N/A
<satisfies></satisfies>	<enabler></enabler>	ER ATC 92	<partial></partial>
<satisfies></satisfies>	<atms requirement=""></atms>	REQ-04.07.01-OSED-0001.0003	<full></full>

founding members



Avenue de Cortenbergh 100 | B -1000 Bruxelles

www.sesarju.eu

39 of 71

<satisfies></satisfies>	<atms requirement=""></atms>	REQ-04.07.01-OSED-0001.0011	<full></full>
<satisfies></satisfies>	<atms requirement=""></atms>	REQ-04.07.01-OSED-0001.0017	<partial></partial>
<satisfies></satisfies>	<atms requirement=""></atms>	REQ-04.07.01-SPR-2000.0050	<partial></partial>

943 944

945 3.1.5 What-if Trajectory Requirements

946 This sub-section describes the requirements related with the "What-if Trajectory" functionality.

947

948

[REQ]	
Identifier	REQ-10.08.01-TS-1150.0010
Requirement	The system shall allow the user to use what-if trajectories (aka trajectory proposals) to assess the complexity air traffic reduction on implementing the proposed trajectories.
Title	Situation assessment using what-if trajectory.
Status	<in progress=""></in>
Rationale	The user can propose different trajectories for selected flights to assess the change on the complexity if those trajectories are applied in the real air traffic situation.
Category	<functional></functional>
Validation Method	
Verification Method	<test></test>

949

950 [REQ Trace]

	Links of Element Type	I dentifier	Compliance
Relationship	Linked Element Type	Identifier	Compliance
<applies_to></applies_to>	<operational area="" focus=""></operational>	OFA05.03.04	N/A
<allocated to=""></allocated>	<functional block=""></functional>	Local Traffic Complexity Mgt(LTCM)	N/A
<satisfies></satisfies>	<enabler></enabler>	ER ATC 92	<partial></partial>
<satisfies></satisfies>	<atms requirement=""></atms>	REQ-04.07.01-OSED-0003.0001	<partial></partial>
<satisfies></satisfies>	<atms requirement=""></atms>	REQ-04.07.01-OSED-REL5.0015	<partial></partial>
<satisfies></satisfies>	<atms requirement=""></atms>	REQ-04.07.01-OSED-REL5.0006	<partial></partial>
<satisfies></satisfies>	<atms requirement=""></atms>	REQ-04.07.01-SPR-2000.0030	< Partial>
<satisfies></satisfies>	<atms requirement=""></atms>	REQ-04.07.01-SPR-2000.0040	< Partial>
<satisfies></satisfies>	<atms requirement=""></atms>	REQ-04.07.01-SPR-CAP1.0030	< Partial>
<satisfies></satisfies>	<atms requirement=""></atms>	REQ-04.07.01-SPR-CEFF.0030	< Partial>
<satisfies></satisfies>	<atms requirement=""></atms>	REQ-04.07.01-SPR-APUN.0010	< Partial>
<satisfies></satisfies>	<atms requirement=""></atms>	REQ-04.07.01-SPR-FEFF.0020	< Partial>

951

952

953 [REQ]

וועבען	
Identifier	REQ-10.08.01-TS-1150.0020
Requirement	The system shall compute the complexity of the proposed trajectories using
	the complexity calculator selected by the user.
Title	Selected complexity calculator.
Status	<in progress=""></in>
Rationale	The user should select the specific complexity calculator to be used by the system to compute the workload and complexity indicators.
Category	<functional></functional>
Validation Method	
Verification Method	<test></test>

954 955

[REQ Trace]

Relationship	Linked Element Type	Identifier	Compliance
<applies to=""></applies>	<operational area="" focus=""></operational>	OFA05.03.04	N/A
<allocated to=""></allocated>	<functional block=""></functional>	Local Traffic Complexity Mgt(LTCM)	N/A
<satisfies></satisfies>	<enabler></enabler>	ER ATC 92	<partial></partial>
<satisfies></satisfies>	<atms requirement=""></atms>	REQ-04.07.01-OSED-0001.0006	<partial></partial>
<satisfies></satisfies>	<atms requirement=""></atms>	REQ-04.07.01-OSED-REL5.0001	<partial></partial>
<satisfies></satisfies>	<atms requirement=""></atms>	REQ-04.07.01-SPR-2000.0030	< Partial>
<satisfies></satisfies>	<atms requirement=""></atms>	REQ-04.07.01-SPR-2000.0060	< Partial>

Avenue de Cortenbergh 100 | B -1000 Bruxelles www.sesarju.eu

40 of 71

956 957

958 [REQ]

[=~]		
Identifier	REQ-10.08.01-TS-1150.0030	
Requirement	The system shall perform a preliminary test of the what-if trajectory defined	
	by the user in order to ensure the feasibility of the proposal.	
Title	What-if trajectory.preliminary test.	
Status	<in progress=""></in>	
Rationale	The system guarantees that the what-if trajectory defined by the user is	
	feasible.	
Category	<functional></functional>	
Validation Method		
Verification Method	<test></test>	

959

[REQ Trace] 960

[REQ Trace]			
Relationship	Linked Element Type	Identifier	Compliance
<applies to=""></applies>	<operational area="" focus=""></operational>	OFA05.03.04	N/A
<allocated_to></allocated_to>	<functional block=""></functional>	Local Traffic Complexity Mgt(LTCM)	N/A
<satisfies></satisfies>	<enabler></enabler>	ER ATC 92	<partial></partial>
<satisfies></satisfies>	<atms requirement=""></atms>	REQ-04.07.01-OSED-REL5.0010	<partial></partial>
<satisfies></satisfies>	<atms requirement=""></atms>	REQ-04.07.01-OSED-REL5.0011	<partial></partial>

961

962

963

[REQ]	
Identifier	REQ-10.08.01-TS-1150.0040
Requirement	The system shall allow the user to define the following what-if trajectory commands: level capping, rerouting and ground delay.
Title	Types of what-if trajectory.
Status	<in progress=""></in>
Rationale	 The user can select the following what-if trajectories commands: Level capping: the flight can't flight over a defined level. Rerouting: the waypoints of the flight route can be changed. Ground delay: the departure time of the flight 4D trajectory can be changed.
Category	<functional></functional>
Validation Method	
Verification Method	<test></test>

964

965

[REQ Trace] Relationship	Linked Element Type	Identifier	Compliance
<applies to=""></applies>	<pre><operational area="" focus=""></operational></pre>	OFA05.03.04	N/A
<allocated_to></allocated_to>	<functional block=""></functional>	Local Traffic Complexity Mgt(LTCM)	N/A
<satisfies></satisfies>	<enabler></enabler>	ER ATC 92	<partial></partial>
<satisfies></satisfies>	<atms requirement=""></atms>	REQ-04.07.01-OSED-0005.0006	<partial></partial>
<satisfies></satisfies>	<atms requirement=""></atms>	REQ-04.07.01-OSED-REL5.0009	<partial></partial>
<satisfies></satisfies>	<atms requirement=""></atms>	REQ-04.07.01-OSED-REL5.0011	<full></full>
<satisfies></satisfies>	<atms requirement=""></atms>	REQ-04.07.01-SPR-2000.0030	< Partial>
<satisfies></satisfies>	<atms requirement=""></atms>	REQ-04.07.01-SPR-2000.0040	< Partial>

966

967

968

[REQ]	
Identifier	REQ-10.08.01-TS-1150.0050
Requirement	The system shall perform one what-if trajectory per flight in the same what-if
	context.
Title	What-if trajectory per flight.
Status	<in progress=""></in>
Rationale	Each flight should have applied only one what-if in order to avoid overload one flight with two or more modifications in its flight plan.
Category	<functional></functional>

founding members

Avenue de Cortenbergh 100 | B -1000 Bruxelles

www.sesarju.eu

41 of 71

Validation Method	
Verification Method	<test></test>

969 970

[REQ Trace]			
Relationship	Linked Element Type	Identifier	Compliance
<applies to=""></applies>	<operational area="" focus=""></operational>	OFA05.03.04	N/A
<allocated to=""></allocated>	<functional block=""></functional>	Local Traffic Complexity Mgt(LTCM)	N/A
<satisfies></satisfies>	<enabler></enabler>	ER ATC 92	<partial></partial>
<satisfies></satisfies>	<atms requirement=""></atms>	REQ-04.07.01-OSED-REL5.0001	<partial></partial>
<satisfies></satisfies>	<atms requirement=""></atms>	REQ-04.07.01-OSED-REL5.0006	<partial></partial>

971

972

973

[REQ]	
Identifier	REQ-10.08.01-TS-1150.0060
Requirement	The system shall calculate the complexity of the situation resulting of applying the what-if trajectories of all the flight in the same what-if context.
Title	Complexity of all what-if flights.
Status	<in progress=""></in>
Rationale	The user needs to assess the complexity of the global situation resulting on applying all the proposal he/she has defined for all the flight in the what-if context.
Category	<functional></functional>
Validation Method	
Verification Method	<test></test>

974

975 [RE

[REQ Trace]			
Relationship	Linked Element Type	Identifier	Compliance
<applies_to></applies_to>	<operational area="" focus=""></operational>	OFA05.03.04	N/A
<allocated to=""></allocated>	<functional block=""></functional>	Local Traffic Complexity Mgt(LTCM)	N/A
<satisfies></satisfies>	<enabler></enabler>	ER ATC 92	<partial></partial>
<satisfies></satisfies>	<atms requirement=""></atms>	REQ-04.07.01-OSED-REL5.0006	<partial></partial>
<satisfies></satisfies>	<atms requirement=""></atms>	REQ-04.07.01-OSED-REL5.0007	<partial></partial>
<satisfies></satisfies>	<atms requirement=""></atms>	REQ-04.07.01-OSED-REL5.0008	<partial></partial>
<satisfies></satisfies>	<atms requirement=""></atms>	REQ-04.07.01-SPR-2000.0030	<full></full>
<satisfies></satisfies>	<atms requirement=""></atms>	REQ-04.07.01-SPR-2000.0050	< Partial>
<satisfies></satisfies>	<atms requirement=""></atms>	REQ-04.07.01-SPR-CAP1.0030	< Partial>
<satisfies></satisfies>	<atms requirement=""></atms>	REQ-04.07.01-SPR-CEFF.0030	< Partial>
<satisfies></satisfies>	<atms requirement=""></atms>	REQ-04.07.01-SPR-APUN.0010	< Partial>
<satisfies></satisfies>	<atms requirement=""></atms>	REQ-04.07.01-SPR-FEFF.0020	< Partial>

976

977

978 3.1.6 Predefined What-if Trajectory Based Actions Requirements

980

981

[REQ]	
Identifier	REQ-10.08.01-TS-1160.0010
Requirement	The system shall allow the user to define a set of predefined actions of what-if trajectories to be applied in known air traffic situations.
Title	Predefined what-if trajectory action.
Status	<in progress=""></in>
Rationale	Solutions already tested to solve well known air traffic imbalance could be defined by the user to be used in similar future situations.
Category	<functional></functional>
Validation Method	
Verification Method	<test></test>

982 983

[REQ Trace] founding members

Avenue de Cortenbergh 100 | B -1000 Bruxelles www.sesarju.eu

42 of 71

⁹⁷⁹ This sub-section describes the requirements related with the "predefined actions" system feature.

Relationship	Linked Element Type	Identifier	Compliance
<applies to=""></applies>	<operational area="" focus=""></operational>	OFA05.03.04	N/A
<allocated_to></allocated_to>	<functional block=""></functional>	Local Traffic Complexity Mgt(LTCM)	N/A
<satisfies></satisfies>	<enabler></enabler>	ER ATC 92	<partial></partial>
<satisfies></satisfies>	<atms requirement=""></atms>	REQ-04.07.01-OSED-REL5.0010	<full></full>
<satisfies></satisfies>	<atms requirement=""></atms>	REQ-04.07.01-SPR-2000.0030	< Partial>
<satisfies></satisfies>	<atms requirement=""></atms>	REQ-04.07.01-SPR-2000.0040	< Partial>

984 985

[REQ] 986

Identifier	REQ-10.08.01-TS-1160.0020
Requirement	The system shall allow the user to define a set of predefined what-if
	trajectory action offline.
Title	Offline definition of predefined what-if trajectory actions.
Status	<in progress=""></in>
Rationale	The predefined what-if actions should be offline analysed by the corresponding experts to assess its feasibility and then stored in the system for future usage.
Category	<functional></functional>
Validation Method	
Verification Method	<test></test>

987 988

[REQ Trace]			
Relationship	Linked Element Type	Identifier	Compliance
<applies_to></applies_to>	<operational area="" focus=""></operational>	OFA05.03.04	N/A
<allocated to=""></allocated>	<functional block=""></functional>	Local Traffic Complexity Mgt(LTCM)	N/A
<satisfies></satisfies>	<enabler></enabler>	ER ATC 92	<partial></partial>
<satisfies></satisfies>	<atms requirement=""></atms>	REQ-04.07.01-OSED-REL5.0010	<partial></partial>

989 990

991

[REQ] Identifier REQ-10.08.01-TS-1160.0030 The possible predefined what-if trajectory actions shall be the following: Requirement level capping, rerouting and ground delay. Title Type of predefined what-if trajectory actions. Status <In Progress> The type of predefined what-if action are limited to which are defined in the Rationale what-if requirements. <Functional> Category Validation Method Verification Method <Test>

992

993 **IREQ** Tracel

Relationship	Linked Element Type	Identifier	Compliance
<applies_to></applies_to>	<operational area="" focus=""></operational>	OFA05.03.04	N/A
<allocated to=""></allocated>	<functional block=""></functional>	Local Traffic Complexity Mgt(LTCM)	N/A
<satisfies></satisfies>	<enabler></enabler>	ER ATC 92	<partial></partial>
<satisfies></satisfies>	<atms requirement=""></atms>	REQ-04.07.01-OSED-REL5.0009	<partial></partial>
<satisfies></satisfies>	<atms requirement=""></atms>	REQ-04.07.01-OSED-REL5.0010	<partial></partial>
<satisfies></satisfies>	<atms requirement=""></atms>	REQ-04.07.01-OSED-REL5.0011	<full></full>
<satisfies></satisfies>	<atms requirement=""></atms>	REQ-04.07.01-SPR-2000.0030	<partial></partial>
<satisfies></satisfies>	<atms requirement=""></atms>	REQ-04.07.01-SPR-2000.0040	<partial></partial>

994 995

996

Identifier	REQ-10.08.01-TS-1160.0040	
Requirement	The predefined what-if trajectory actions shall be single actions, i.e. only one what-if trajectory proposal for each predefined action.	
Title	Single predefined what-if trajectory action.	
Status	<in progress=""></in>	

founding members

Avenue de Cortenbergh 100 | B -1000 Bruxelles

www.sesarju.eu

43 of 71

Rationale	The predefined actions should be composed by only one what-if trajectory per action to keep simple its implementation and to improve the number of scenarios where its application is feasible.	
Category	<functional></functional>	
Validation Method		
Verification Method	<test></test>	

997

998 [REQ Trace]

Relationship	Linked Element Type	Identifier	Compliance
<applies to=""></applies>	<operational area="" focus=""></operational>	OFA05.03.04	N/A
<allocated to=""></allocated>	<functional block=""></functional>	Local Traffic Complexity Mgt(LTCM)	N/A
<satisfies></satisfies>	<enabler></enabler>	ER ATC 92	<partial></partial>
<satisfies></satisfies>	<atms requirement=""></atms>	REQ-04.07.01-OSED-REL5.0009	<partial></partial>
<satisfies></satisfies>	<atms requirement=""></atms>	REQ-04.07.01-OSED-REL5.0010	<partial></partial>
<satisfies></satisfies>	<atms requirement=""></atms>	REQ-04.07.01-OSED-REL5.0011	<full></full>

999

1000

1001

[REQ]	
Identifier	REQ-10.08.01-TS-1160.0050
Requirement	Each predefined what-if trajectory action shall define a predefined air traffic
	pattern on which its application is feasible.
Title	Predefined air traffic patterns.
Status	<in progress=""></in>
Rationale	The predefined actions are associated to a predefined air traffic pattern
	defining the flights on which makes sense the implementation of the action.
Category	<functional></functional>
Validation Method	
Verification Method	<test></test>

1002

1003 [REQ Trace]

-	[=]			
	Relationship	Linked Element Type	Identifier	Compliance
	<applies_to></applies_to>	<operational area="" focus=""></operational>	OFA05.03.04	N/A
	<allocated_to></allocated_to>	<functional block=""></functional>	Local Traffic Complexity Mgt(LTCM)	N/A
	<satisfies></satisfies>	<enabler></enabler>	ER ATC 92	<partial></partial>
	<satisfies></satisfies>	<atms requirement=""></atms>	REQ-04.07.01-OSED-REL5.0010	<partial></partial>
	<satisfies></satisfies>	<atms requirement=""></atms>	REQ-04.07.01-SPR-2000.0030	<partial></partial>

1004

1005

1006 [REQ]

Identifier	REQ-10.08.01-TS-1160.0060
Requirement	A traffic pattern shall be defined as a set of filters to apply to the flight list in
	order to select flights with common characteristics.
Title	Predefined air traffic patterns definition.
Status	<in progress=""></in>
Rationale	Common flight characteristics, i.e. ADEP, ADES, shall be used to select from the flight list a traffic pattern. This pattern will be use to select the set of flights which the action is applied on.
Category	<functional></functional>
Validation Method	
Verification Method	<test></test>

1007 1008

8 [REQ Trace] Relationship

Relationship	Linked Element Type	Identifier	Compliance
<applies to=""></applies>	<operational area="" focus=""></operational>	OFA05.03.04	N/A
<allocated_to></allocated_to>	<functional block=""></functional>	Local Traffic Complexity Mgt(LTCM)	N/A
<satisfies></satisfies>	<enabler></enabler>	ER ATC 92	<partial></partial>
<satisfies></satisfies>	<atms requirement=""></atms>	REQ-04.07.01-OSED-REL5.0010	<partial></partial>
<satisfies></satisfies>	<atms requirement=""></atms>	REQ-04.07.01-SPR-2000.0030	<partial></partial>

1009 1010



Avenue de Cortenbergh 100 | B -1000 Bruxelles www.sesarju.eu

44 of 71

1011 [REQ]

Identifier	REQ-10.08.01-TS-1160.0070	
Requirement	The system shall store the predefined what-if actions with its corresponding	
	traffic patterns defined by the user in a suitable media.	
Title	Storage of predefined actions and traffic patterns.	
Status	<in progress=""></in>	
Rationale	The predefined action and patterns are stored in the system for further	
	usage.	
Category	<functional></functional>	
Validation Method		
Verification Method	<test></test>	

1012

1013 [REQ Trace]

Relationship	Linked Element Type	Identifier	Compliance
<applies to=""></applies>	<operational area="" focus=""></operational>	OFA05.03.04	N/A
<allocated_to></allocated_to>	<functional block=""></functional>	Local Traffic Complexity Mgt(LTCM)	N/A
<satisfies></satisfies>	<enabler></enabler>	ER ATC 92	<partial></partial>
<satisfies></satisfies>	<atms requirement=""></atms>	REQ-04.07.01-OSED-REL5.0010	<partial></partial>

1014

1015

1016 [REQ]

REQ-10.08.01-TS-1160.0080
The system shall allow the user to restore the predefined actions with its corresponding traffic patterns to be implemented when necessary.
Restore of predefined actions and traffic patterns.
<in progress=""></in>
The predefined actions and patterns should be restored from the system storage media for further usage.
<functional></functional>
<test></test>

1017

1018 [REQ Trace]

-				
	Relationship	Linked Element Type	Identifier	Compliance
	<applies_to></applies_to>	<operational area="" focus=""></operational>	OFA05.03.04	N/A
	<allocated_to></allocated_to>	<functional block=""></functional>	Local Traffic Complexity Mgt(LTCM)	N/A
	<satisfies></satisfies>	<enabler></enabler>	ER ATC 92	<partial></partial>
	<satisfies></satisfies>	<atms requirement=""></atms>	REQ-04.07.01-OSED-REL5.0010	<partial></partial>
	<satisfies></satisfies>	<atms requirement=""></atms>	REQ-04.07.01-SPR-2000.0020	<partial></partial>

1019

1020

3.1.7 Sectorization Optimization Requirements

1022 This sub-section describes the requirements related to the optimization functionality for the sector 1023 configurations.

1024

1025

[REO]

Identifier	REQ-10.08.01-TS-1170.0010
Requirement	The system shall provide sector optimization functionality to propose a ranked list of optimal sector configurations.
Title	Sector configuration optimization.
Status	<validated></validated>
Rationale	Optimal sector configurations are proposed to the user to solve imbalanced demand capacity situations.
Category	<functional></functional>
Validation Method	

founding members



Avenue de Cortenbergh 100 | B -1000 Bruxelles

www.sesarju.eu

45 of 71

	Verification Method	<test></test>				
26						
)27	[REQ Trace]					
	Relationship	Linked Element Type	Identifier	Compliance		
	<applies_to></applies_to>	<operational area="" focus=""></operational>	OFA05.03.04	N/A		
	<allocated to=""></allocated>	<functional block=""></functional>	Local Traffic Complexity Mgt(LTCM)	N/A		
	<satisfies></satisfies>	<enabler></enabler>	ER ATC 92	<partial></partial>		
	<satisfies></satisfies>	<atms requirement=""></atms>	REQ-04.07.01-OSED-0002.0001	<partial></partial>		
	<satisfies></satisfies>	<atms requirement=""></atms>	REQ-04.07.01-OSED-0002.0002	<partial></partial>		
	<satisfies></satisfies>	<atms requirement=""></atms>	REQ-04.07.01-SPR-2000.0020	<full></full>		
	<satisfies></satisfies>	<atms requirement=""></atms>	REQ-04.07.01-SPR-CAP1.0020	< Partial>		
	<satisfies></satisfies>	<atms requirement=""></atms>	REQ-04.07.01-SPR-CEFF.0020	< Partial>		
	<satisfies></satisfies>	<atms requirement=""></atms>	REQ-04.07.01-SPR-DPUN.0010	< Partial>		
	<satisfies></satisfies>	<atms requirement=""></atms>	REQ-04.07.01-SPR-FEFF.0010	< Partial>		
28 29 30	[REQ] Identifier	REQ-10.08.01-TS-1170.00				
	Requirement	The system shall use predefined constraints to find the optimal solution of all the possible sector configurations available.				
	Title	Use of constraints in the op				
	Status	<validated></validated>				
	Rationale	The optimization algorithm will use operational constraints to prune the search tree in the optimization process.				
	Category	<functional></functional>	·			
	Validation Method					
~ .	Verification Method	<test></test>				
31						
32	[REQ Trace]					
	Relationship	Linked Element Type	Identifier	Compliance		
	<applies_to></applies_to>	<operational area="" focus=""></operational>	OFA05.03.04	N/A		
	<allocated to=""></allocated>	<functional block=""></functional>	Local Traffic Complexity Mgt(LTCM)	N/A		
	<satisfies></satisfies>	<enabler></enabler>	ER ATC 92	<partial></partial>		
	<satisfies></satisfies>	<atms requirement=""></atms>	REQ-04.07.01-OSED-0002.0003	<full></full>		
	<satisfies></satisfies>	<atms requirement=""></atms>	REQ-04.07.01-OSED-0002.0004	<partial></partial>		
)33)34)35	[REQ] Identifier	REQ-10.08.01-TS-1170.00	130			
				atualista -luulu		
	Requirement	The system shall use the following operational pred		istraints durin		
		the optimization process:				
		 Maximum operational sector number. 				
	Only minor transa		ctions.			
			veen two consecutive sector config	uration		
			ween two consecutive sector coming	uration		
	Title	changes.				
	Title	Constraints for the optimization	auon process.			
	Status	<validated></validated>				
	Rationale	The operational constraints	s are defined by the operational exp	perts and		
		should be validated in the				

1036 1037

7 [REQ Trace]

Category

Validation Method Verification Method

Relationship	Linked Element Type	Identifier	Compliance
<applies to=""></applies>	<operational area="" focus=""></operational>	OFA05.03.04	N/A
<allocated to=""></allocated>	<functional block=""></functional>	Local Traffic Complexity Mgt(LTCM)	N/A
<satisfies></satisfies>	<enabler></enabler>	ER ATC 92	<partial></partial>
<satisfies></satisfies>	<atms requirement=""></atms>	REQ-04.07.01-OSED-0002.0003	<full></full>

1038



Avenue de Cortenbergh 100 | B -1000 Bruxelles www.sesarju.eu

<Functional>

<Test>

46 of 71

1039

1040

[REQ]	
Identifier	REQ-10.08.01-TS-1170.0040
Requirement	The optimization module shall use predefined search criteria to create the cost function that shall be used by the optimization module.
Title	Use of criteria in the optimization process.
Status	<validated></validated>
Rationale	The optimization algorithm will use operational predefined search criteria to range the solutions proposed by the optimization module.
Category	<functional></functional>
Validation Method	
Verification Method	<test></test>

1041

1042 [REQ Trace]

Relationship	Linked Element Type	Identifier	Compliance
<applies to=""></applies>	<operational area="" focus=""></operational>	OFA05.03.04	N/A
<allocated to=""></allocated>	<functional block=""></functional>	Local Traffic Complexity Mgt(LTCM)	N/A
<satisfies></satisfies>	<enabler></enabler>	ER ATC 92	<partial></partial>
<satisfies></satisfies>	<atms requirement=""></atms>	REQ-04.07.01-OSED-0002.0003	<full></full>

1043

1044

1	04	15	
	•		

[REQ]		
Identifier	REQ-10.08.01-TS-1170.0050	
Requirement	The optimization module shall use the following operational predefined search criteria during the optimization process:	
	Minimised work overload.	
	Balanced workload.	
	Minimised sector transition time.	
Title	Ranged criteria for the optimization process.	
Status	<validated></validated>	
Rationale	The search criteria are predefined by the operational experts and should be validated in the validation process.	
Category <functional></functional>		
Validation Method		
Verification Method	<analysis></analysis>	

1046

1047

[REQ Trace]			
Relationship	Linked Element Type	Identifier	Compliance
<applies to=""></applies>	<operational area="" focus=""></operational>	OFA05.03.04	N/A
<allocated_to></allocated_to>	<functional block=""></functional>	Local Traffic Complexity Mgt(LTCM)	N/A
<satisfies></satisfies>	<enabler></enabler>	ER ATC 92	<partial></partial>
<satisfies></satisfies>	<atms requirement=""></atms>	REQ-04.07.01-OSED-0002.0003	<full></full>

1048

1049

1050

Identifier	REQ-10.08.01-TS-1170.0060	
Requirement	The system shall use the selected complexity indicator or workload to	
	calculate the optimal sector configuration.	
Title	Selected indicator for the optimization.	
Status	<validated></validated>	
Rationale	The optimization process will use the complexity indicator selected by the user to propose the optimal solution.	
Category	<functional></functional>	
Validation Method		
Verification Method	<test></test>	

1051 1052

[REQ Trace] Relationship

[REQ]

founding members

Linked Element Type Identifier

Compliance

02

Avenue de Cortenbergh 100 | B -1000 Bruxelles www.sesarju.eu

47 of 71

<applies to=""></applies>	<operational area="" focus=""></operational>	OFA05.03.04	N/A
<allocated to=""></allocated>	<functional block=""></functional>	Local Traffic Complexity Mgt(LTCM)	N/A
<satisfies></satisfies>	<enabler></enabler>	ER ATC 92	<partial></partial>
<satisfies></satisfies>	<atms requirement=""></atms>	REQ-04.07.01-OSED-0002.0002	<full></full>
<satisfies></satisfies>	<atms requirement=""></atms>	REQ-04.07.01-SPR-2000.0020	<partial></partial>

1053

1054

1055

[REQ]	
Identifier	REQ-10.08.01-TS-1170.0070
Requirement	The system shall allow the user to copy the optimal proposed solution to the what-if context or implement that solution on the current context.
Title	Context for the proposed solution.
Status	<validated></validated>
Rationale	The optimal solution can be used to be validate in a what-if context or be implemented in the current context if the user decide to do it.
Category	<functional></functional>
Validation Method	
Verification Method	<test></test>

1056

1057 [REQ Trace]

Relationship	Linked Element Type	Identifier	Compliance
<applies to=""></applies>	<operational area="" focus=""></operational>	OFA05.03.04	N/A
<allocated_to></allocated_to>	<functional block=""></functional>	Local Traffic Complexity Mgt(LTCM)	N/A
<satisfies></satisfies>	<enabler></enabler>	ER ATC 92	<partial></partial>
<satisfies></satisfies>	<atms requirement=""></atms>	REQ-04.07.01-OSED-0002.0001	<partial></partial>
<satisfies></satisfies>	<atms requirement=""></atms>	REQ-04.07.01-SPR-2000.0020	<partial></partial>
<satisfies></satisfies>	<atms requirement=""></atms>	REQ-04.07.01-SPR-2000.0060	<partial></partial>
<satisfies></satisfies>	<atms requirement=""></atms>	REQ-04.07.01-SPR-CAP1.0020	< Partial>
<satisfies></satisfies>	<atms requirement=""></atms>	REQ-04.07.01-SPR-CEFF.0020	< Partial>
<satisfies></satisfies>	<atms requirement=""></atms>	REQ-04.07.01-SPR-DPUN.0010	< Partial>
<satisfies></satisfies>	<atms requirement=""></atms>	REQ-04.07.01-SPR-FEFF.0010	< Partial>

1058

1059

1060

[REQ]	
Identifier	REQ-10.08.01-TS-1170.0080
Requirement	The system shall be able to cancel the optimization process under user
	request.
Title	Optimization cancelation.
Status	<validated></validated>
Rationale	If the optimization process takes for too long the user can cancel the
	optimization process.
Category	<functional></functional>
Validation Method	
Verification Method	<test></test>

1061 1062

[REQ Trace]			
Relationship	Linked Element Type	Identifier	Compliance
<applies to=""></applies>	<operational area="" focus=""></operational>	OFA05.03.04	N/A
<allocated_to></allocated_to>	<functional block=""></functional>	Local Traffic Complexity Mgt(LTCM)	N/A
<satisfies></satisfies>	<enabler></enabler>	ER ATC 92	<partial></partial>
<satisfies></satisfies>	<atms requirement=""></atms>	REQ-04.07.01-OSED-0002.0002	<partial></partial>

1063 1064

1064

1065 **3.1.8 HMI Requirements**

- 1066 This sub-section describes the requirements related to the "HMI" functionality.
- 1067 1068

8 [REQ] Identifier

REQ-10.08.01-TS-1180.0010

founding members

Avenue de Cortenbergh 100 | B -1000 Bruxelles www.sesarju.eu

48 of 71

Requirement	The system HMI shall display the complexity prediction, complexity
	measurement and prediction/measurement comparison in a suitable HMI.
Title	System HMI.
Status	<validated></validated>
Rationale	Complexity predictions, measurements and comparison will be shown to the user in the system HMI.
Category	<hmi></hmi>
Validation Method	
Verification Method	<test></test>

1069

1070 [F

[REQ Trace]			
Relationship	Linked Element Type	Identifier	Compliance
<applies to=""></applies>	<operational area="" focus=""></operational>	OFA05.03.04	N/A
<allocated to=""></allocated>	<functional block=""></functional>	Local Traffic Complexity Mgt(LTCM)	N/A
<satisfies></satisfies>	<enabler></enabler>	NIMS-37	<partial></partial>
<satisfies></satisfies>	<atms requirement=""></atms>	REQ-04.07.01-OSED-0004.0002	<partial></partial>
<satisfies></satisfies>	<atms requirement=""></atms>	REQ-04.07.01-OSED-0004.0004	<full></full>

1071

1072

1073

[REQ]	
Identifier	REQ-10.08.01-TS-1180.0020
Requirement	The system HMI shall allow the user to select the complexity indicator which values will be displayed on the HMI.
Title	Selection of complexity indicator.
Status	<validated></validated>
Rationale	The user can select which complexity indicator will be used to display the complexity situation on the HMI.
Category	<hmi></hmi>
Validation Method	
Verification Method	<test></test>

1074

1075 [REQ Trace]

Relationship	Linked Element Type	Identifier	Compliance
<applies to=""></applies>	<operational area="" focus=""></operational>	OFA05.03.04	N/A
<allocated_to></allocated_to>	<functional block=""></functional>	Local Traffic Complexity Mgt(LTCM)	N/A
<satisfies></satisfies>	<enabler></enabler>	NIMS-37	<partial></partial>
<satisfies></satisfies>	<atms requirement=""></atms>	REQ-04.07.01-OSED-0001.0006	<full></full>
<satisfies></satisfies>	<atms requirement=""></atms>	REQ-04.07.01-OSED-REL5.0007	<full></full>
<satisfies></satisfies>	<atms requirement=""></atms>	REQ-04.07.01-SPR-2000.0060	<partial></partial>

1076

1077

1078 [REQ]

Identifier	REQ-10.08.01-TS-1180.0030
Requirement	The system HMI shall display the current context and the what-if contexts in suitable windows.
Title	Context windows.
Status	<validated></validated>
Rationale	The user can work in different windows depending on the context selected.
Category	<hmi></hmi>
Validation Method	
Verification Method	<test></test>

1079 1080

[REQ Trace]

Linked Element Type	Identifier	Compliance
<operational area="" focus=""></operational>	OFA05.03.04	N/A
<functional block=""></functional>	Local Traffic Complexity Mgt(LTCM)	N/A
<enabler></enabler>	NIMS-37	<partial></partial>
<atms requirement=""></atms>	REQ-04.07.01-OSED-0001.0002	<partial></partial>
<atms requirement=""></atms>	REQ-04.07.01-OSED-0001.0003	<partial></partial>
<atms requirement=""></atms>	REQ-04.07.01-OSED-0004.0003	<full></full>
	<pre><operational area="" focus=""> <functional block=""> <enabler> <atms requirement=""> <atms requirement=""></atms></atms></enabler></functional></operational></pre>	<operational area="" focus=""> OFA05.03.04 <functional block=""> Local Traffic Complexity Mgt(LTCM) <enabler> NIMS-37 <atms requirement=""> REQ-04.07.01-OSED-0001.0002 <atms requirement=""> REQ-04.07.01-OSED-0001.0003</atms></atms></enabler></functional></operational>

Avenue de Cortenbergh 100 | B -1000 Bruxelles

www.sesarju.eu

49 of 71

1081 1082

1083 [REQ]

REQ-10.08.01-TS-1180.0040
The system HMI shall provide to the user a way to select the time horizon
for the prediction complexity calculation.
Time horizon selection.
<validated></validated>
The user can select the time horizon for the prediction calculations.
<hmi></hmi>
<test></test>

1084

[REQ Trace] 1085

Relationship	Linked Element Type	Identifier	Compliance
<applies to=""></applies>	<operational area="" focus=""></operational>	OFA05.03.04	N/A
<allocated to=""></allocated>	<functional block=""></functional>	Local Traffic Complexity Mgt(LTCM)	N/A
<satisfies></satisfies>	<enabler></enabler>	NIMS-37	<partial></partial>
<satisfies></satisfies>	<atms requirement=""></atms>	REQ-04.07.01-OSED-0001.0016	<full></full>

1086 1087

1088

[REQ]	
Identifier	REQ-10.08.01-TS-1180.0050
Requirement	The system HMI shall allow the user to select the time of the sliding window time for the complexity indicator calculations.
Title	Selection of sliding window time.
Status	<validated></validated>
Rationale	The user can select the sliding window time depending on the traffic situation.
Category	<hmi></hmi>
Validation Method	
Verification Method	<test></test>

1089

1090

[REQ Trace]			
Relationship	Linked Element Type	Identifier	Compliance
<applies to=""></applies>	<operational area="" focus=""></operational>	OFA05.03.04	N/A
<allocated to=""></allocated>	<functional block=""></functional>	Local Traffic Complexity Mgt(LTCM)	N/A
<satisfies></satisfies>	<enabler></enabler>	NIMS-37	<partial></partial>
<satisfies></satisfies>	<atms requirement=""></atms>	REQ-04.07.01-OSED-0001.0015	<full></full>

1091

1092

1093 [REQ]

Identifier	REQ-10.08.01-TS-1180.0060
Requirement	The system HMI shall allow the user to select the time granularity for the
	complexity indicator calculations.
Title	Selection of time granularity.
Status	<validated></validated>
Rationale	The user can select the time granularity depending on the traffic situation.
Category	<hmi></hmi>
Validation Method	
Verification Method	<test></test>

1094 1095

IREQ Tracel

Relationship	Linked Element Type	Identifier	Compliance
<applies to=""></applies>	<operational area="" focus=""></operational>	OFA05.03.04	N/A
<allocated_to></allocated_to>	<functional block=""></functional>	Local Traffic Complexity Mgt(LTCM)	N/A
<satisfies></satisfies>	<enabler></enabler>	NIMS-37	<partial></partial>
<satisfies></satisfies>	<atms requirement=""></atms>	REQ-04.07.01-OSED-0001.0015	<full></full>
<satisfies></satisfies>	<atms requirement=""></atms>	REQ-04.07.01-OSED-0004.0004	<partial></partial>

founding members



Avenue de Cortenbergh 100 | B -1000 Bruxelles

www.sesarju.eu

50 of 71

1096

1097

1098	[RE
1000	

[REQ]	
Identifier	REQ-10.08.01-TS-1180.0070
Requirement	The system HMI shall allow the user to set thresholds for the workload and
	complexity indicator values.
Title	Complexity indicator value thresholds.
Status	<validated></validated>
Rationale	The user can set thresholds for the complexity indicators so that the system
	will warn the user when the complexity exceed the defined values.
Category	<hmi></hmi>
Validation Method	
Verification Method	<test></test>

1099 1100

[REQ Trace]			
Relationship	Linked Element Type	Identifier	Compliance
<applies_to></applies_to>	<operational area="" focus=""></operational>	OFA05.03.04	N/A
<allocated to=""></allocated>	<functional block=""></functional>	Local Traffic Complexity Mgt(LTCM)	N/A
<satisfies></satisfies>	<enabler></enabler>	NIMS-37	<partial></partial>
<satisfies></satisfies>	<atms requirement=""></atms>	REQ-04.07.01-OSED-0001.0008	<full></full>

1101

1102

1103 [REQ]

Identifier	REQ-10.08.01-TS-1180.0080
Requirement	The system HMI shall warn the user when the complexity values exceed the predefined threshold.
Title	Warning on exceeding the threshold.
Status	<validated></validated>
Rationale	The user will be warning when the workload or complexity indicator displayed exceeds the defined threshold.
Category	<hmi></hmi>
Validation Method	
Verification Method	<test></test>

1104

1105

[REQ Trace]			
Relationship	Linked Element Type	Identifier	Compliance
<applies to=""></applies>	<operational area="" focus=""></operational>	OFA05.03.04	N/A
<allocated to=""></allocated>	<functional block=""></functional>	Local Traffic Complexity Mgt(LTCM)	N/A
<satisfies></satisfies>	<enabler></enabler>	NIMS-37	<partial></partial>
<satisfies></satisfies>	<atms requirement=""></atms>	REQ-04.07.01-OSED-0001.0009	<full></full>
<satisfies></satisfies>	<atms requirement=""></atms>	REQ-04.07.01-OSED-0001.0010	<partial></partial>
<satisfies></satisfies>	<atms requirement=""></atms>	REQ-04.07.01-OSED-0004.0001	<partial></partial>
<satisfies></satisfies>	<atms requirement=""></atms>	REQ-04.07.01-SPR-2000.0070	<full></full>

1106

1107

1108

[REQ]	
Identifier	REQ-10.08.01-TS-1180.0090
Requirement	The system HMI shall display the workload or complexity indicator of all sectors for the specified time horizon in predefined colours depending on the values of the defined thresholds.
Title	Complexity indicator coloured visualization.
Status	<validated></validated>
Rationale	The complexity values are displayed for each sector and time interval in different colours depending on the predefined thresholds.
Category	<hmi></hmi>
Validation Method	
Verification Method	<test></test>

founding members



Avenue de Cortenbergh 100 | B -1000 Bruxelles

www.sesarju.eu

51 of 71

1109

1111 1112 1113

1110 [REQ Trace]

Relationship	Linked Element Type	Identifier	Compliance
<applies to=""></applies>	<operational area="" focus=""></operational>	OFA05.03.04	N/A
<allocated_to></allocated_to>	<functional block=""></functional>	Local Traffic Complexity Mgt(LTCM)	N/A
<satisfies></satisfies>	<enabler></enabler>	NIMS-37	<partial></partial>
<satisfies></satisfies>	<atms requirement=""></atms>	REQ-04.07.01-OSED-0001.0002	<full></full>
<satisfies></satisfies>	<atms requirement=""></atms>	REQ-04.07.01-OSED-0004.0004	<full></full>
<satisfies></satisfies>	<atms requirement=""></atms>	REQ-04.07.01-SPR-2000.0050	<full></full>
<satisfies></satisfies>	<atms requirement=""></atms>	REQ-04.07.01-SPR-CAP1.0010	< Partial>
<satisfies></satisfies>	<atms requirement=""></atms>	REQ-04.07.01-SPR-CEFF.0010	< Partial>
[REQ]			
Identifier	REQ-10.08.01-TS-1180.0100		
Requirement		lay the workload or complexity indic	

Requirement	The system HMI shall display the workload or complexity indicator of a	
	specific sector along the time horizon in a bar diagram under user request.	
Title	Bar diagram display.	
Status	<validated></validated>	
Rationale	.The traffic complexity of a specific sector can be displayed in a bar diagram	
	on the HMI.	
Category	<hmi></hmi>	
Validation Method		
Verification Method	<test></test>	

1114

1115 [REQ Trace]

Relationship	Linked Element Type	Identifier	Compliance
<applies_to></applies_to>	<operational area="" focus=""></operational>	OFA05.03.04	N/A
<allocated to=""></allocated>	<functional block=""></functional>	Local Traffic Complexity Mgt(LTCM)	N/A
<satisfies></satisfies>	<enabler></enabler>	NIMS-37	<partial></partial>
<satisfies></satisfies>	<atms requirement=""></atms>	REQ-04.07.01-OSED-0001.0002	<full></full>
<satisfies></satisfies>	<atms requirement=""></atms>	REQ-04.07.01-OSED-0004.0004	<full></full>
<satisfies></satisfies>	<atms requirement=""></atms>	REQ-04.07.01-SPR-2000.0050	<partial></partial>

1116

1117

1118 [REQ]

Identifier	REQ-10.08.01-TS-1180.0110
Requirement	The system HMI shall display the flight information list of a sector and a time
	interval when it is selected by the user.
Title	Display the flight information list.
Status	<validated></validated>
Rationale	The user can select a specific sector and time interval to get the information of the flights in that sector during that time interval.
Category	<hmi></hmi>
Validation Method	
Verification Method	<test></test>

1119

1120 [REQ Trace]

Relationship	Linked Element Type	Identifier	Compliance
<applies to=""></applies>	<operational area="" focus=""></operational>	OFA05.03.04	N/A
<allocated_to></allocated_to>	<functional block=""></functional>	Local Traffic Complexity Mgt(LTCM)	N/A
<satisfies></satisfies>	<enabler></enabler>	NIMS-37	<partial></partial>
<satisfies></satisfies>	<atms requirement=""></atms>	REQ-04.07.01-OSED-0001.0002	<partial></partial>
<satisfies></satisfies>	<atms requirement=""></atms>	REQ-04.07.01-OSED-0001.0012	<full></full>
<satisfies></satisfies>	<atms requirement=""></atms>	REQ-04.07.01-OSED-0001.0013	<full></full>
<satisfies></satisfies>	<atms requirement=""></atms>	REQ-04.07.01-OSED-REL5.0001	<full></full>
<satisfies></satisfies>	<atms requirement=""></atms>	REQ-04.07.01-SPR-2000.0050	<partial></partial>

1121

1122

1123 [REQ] Identifier

REQ-10.08.01-TS-1180.0120

founding members

Avenue de Cortenbergh 100 | B -1000 Bruxelles www.sesarju.eu

52 of 71

Requirement	The system HMI shall display in the flight information list the contribution of
	each flight to the traffic complexity.
Title	Traffic complexity flight contribution.
Status	<validated></validated>
Rationale	The user can utilize the contribution of each flight to the traffic complexity in order to select candidates for further flight plan changes to solve imbalanced situations.
Category	<hmi></hmi>
Validation Method	
Verification Method	<test></test>

1124

		~ -
1	1:	25

Relationship	Linked Element Type	Identifier	Compliance
<applies to=""></applies>	<operational area="" focus=""></operational>	OFA05.03.04	N/A
<allocated_to></allocated_to>	<functional block=""></functional>	Local Traffic Complexity Mgt(LTCM)	N/A
<satisfies></satisfies>	<enabler></enabler>	NIMS-37	<partial></partial>
<satisfies></satisfies>	<atms requirement=""></atms>	REQ-04.07.01-OSED-0001.0013	<full></full>
<satisfies></satisfies>	<atms requirement=""></atms>	REQ-04.07.01-OSED-REL5.0001	<full></full>

1126

1127

1128 [REQ]

Identifier	REQ-10.08.01-TS-1180.0130
Requirement	The system HMI shall display the information quality as the percentage of flights with different flight status.
Title	Display information quality.
Status	<validated></validated>
Rationale	The percentages of flight in different status provide the controller an assessment of the available information quality.
Category	<hmi></hmi>
Validation Method	
Verification Method	<test></test>

1129

1130 [REQ Trace]

·				
	Relationship	Linked Element Type	Identifier	Compliance
	<applies_to></applies_to>	<operational area="" focus=""></operational>	OFA05.03.04	N/A
	<allocated to=""></allocated>	<functional block=""></functional>	Local Traffic Complexity Mgt(LTCM)	N/A
	<satisfies></satisfies>	<enabler></enabler>	NIMS-37	<partial></partial>
	<satisfies></satisfies>	<atms requirement=""></atms>	REQ-04.07.01-OSED-0005.0002	<partial></partial>
	<satisfies></satisfies>	<atms requirement=""></atms>	REQ-04.07.01-OSED-0005.0003	<partial></partial>
	<satisfies></satisfies>	<atms requirement=""></atms>	REQ-04.07.01-OSED-0005.0004	<partial></partial>

1131

1132

1133 [REQ]

Identifier	REQ-10.08.01-TS-1180.0140
Requirement	The system HMI shall display the estimation quality provided by each complexity calculator modules.
Title	Display estimation quality.
Status	<validated></validated>
Rationale	The estimation quality of each complexity calculator method is shown to
	support the user on evaluating the reliability of the information.
Category	<hmi></hmi>
Validation Method	
Verification Method	<test></test>

1134

1135 [REQ Trace]

Relationship	Linked Element Type	Identifier	Compliance
<applies to=""></applies>	<operational area="" focus=""></operational>	OFA05.03.04	N/A
<allocated_to></allocated_to>	<functional block=""></functional>	Local Traffic Complexity Mgt(LTCM)	N/A
<satisfies></satisfies>	<enabler></enabler>	NIMS-37	<partial></partial>

founding members



Avenue de Cortenbergh 100 | B -1000 Bruxelles www.sesarju.eu

53 of 71

	<satisfies></satisfies>	<atms requirement=""></atms>	REQ-04.07.01-OSED-0001.0014	<partial></partial>
26				

1136

1137

1138

[REQ]	
Identifier	REQ-10.08.01-TS-1180.0150
Requirement	The system HMI shall allow the user to filter the flight information using the
-	ADEP and ADES values.
Title	Flight information filters.
Status	<validated></validated>
Rationale	Filters can be used by the controller to select flights on the flight information list. The main filters are ADEP and ADEP. More filters could be added as a result of the validation process.
Category	<hmi></hmi>
Validation Method	
Verification Method	<test></test>

1139 1140

Relationship	Linked Element Type	Identifier	Compliance
<applies_to></applies_to>	<operational area="" focus=""></operational>	OFA05.03.04	N/A
<allocated to=""></allocated>	<functional block=""></functional>	Local Traffic Complexity Mgt(LTCM)	N/A
<satisfies></satisfies>	<enabler></enabler>	NIMS-37	<partial></partial>
<satisfies></satisfies>	<atms requirement=""></atms>	REQ-04.07.01-OSED-0004.0003	<full></full>
<satisfies></satisfies>	<atms requirement=""></atms>	REQ-04.07.01-OSED-REL5.0001	<full></full>
<satisfies></satisfies>	<atms requirement=""></atms>	REQ-04.07.01-INTEROP-0001.0001	<partial></partial>

1141

1142

1143 [REQ]

REQ-10.08.01-TS-1180.0160
The system HMI shall display the user the ranked list of optimal
sectorizations.
Ranked list of sectorizations.
<validated></validated>
A list of optimal sector configurations will be shown to support the user in
decision making process.
<hmi></hmi>
<test></test>

1144

1145 [REQ Trace]

Relationship	Linked Element Type	Identifier	Compliance
<applies to=""></applies>	<operational area="" focus=""></operational>	OFA05.03.04	N/A
<allocated_to></allocated_to>	<functional block=""></functional>	Local Traffic Complexity Mgt(LTCM)	N/A
<satisfies></satisfies>	<enabler></enabler>	ER ATC 92	<partial></partial>
<satisfies></satisfies>	<atms requirement=""></atms>	REQ-04.07.01-OSED-0002.0002	<partial></partial>

1146

1147

1148 [REQ]

Identifier	REQ-10.08.01-TS-1180.0170
Requirement	The system HMI shall allow the user to select the constraints to be used in
	the optimization process.
Title	Constraints selection.
Status	<validated></validated>
Rationale	Some of the available constraints can be selected to perform the
	optimization process in different ways.
Category	<hmi></hmi>
Validation Method	
Verification Method	<test></test>

1149

founding members



Avenue de Cortenbergh 100 | B -1000 Bruxelles www.sesarju.eu

54 of 71

1150 [REQ Trace]

[]			
Relationship	Linked Element Type	Identifier	Compliance
<applies to=""></applies>	<operational area="" focus=""></operational>	OFA05.03.04	N/A
<allocated to=""></allocated>	<functional block=""></functional>	Local Traffic Complexity Mgt(LTCM)	N/A
<satisfies></satisfies>	<enabler></enabler>	ER ATC 92	<partial></partial>
<satisfies></satisfies>	<atms requirement=""></atms>	REQ-04.07.01-OSED-0002.0003	<partial></partial>

1151 1152

1153 [REQ]

[REQ]	
Identifier	REQ-10.08.01-TS-1180.0180
Requirement	The system HMI shall allow the user to select the workload or complexity
	indicator to be used in the optimization process.
Title	Indicator selection for optimization process.
Status	<validated></validated>
Rationale	The user can select different indicators to be used in the optimization
	process.
Category	<hmi></hmi>
Validation Method	
Verification Method	<test></test>

1154

1155 [REQ Trace]

Relationship	Linked Element Type	Identifier	Compliance
<applies to=""></applies>	<operational area="" focus=""></operational>	OFA05.03.04	N/A
<allocated to=""></allocated>	<functional block=""></functional>	Local Traffic Complexity Mgt(LTCM)	N/A
<satisfies></satisfies>	<enabler></enabler>	ER ATC 92	<partial></partial>
<satisfies></satisfies>	<atms requirement=""></atms>	REQ-04.07.01-OSED-0002.0003	<partial></partial>
<satisfies></satisfies>	<atms requirement=""></atms>	REQ-04.07.01-OSED-0001.0014	<partial></partial>
<satisfies></satisfies>	<atms requirement=""></atms>	REQ-04.07.01-SPR-2000.0060	<full></full>

1156

1157

1158

[REQ]

1150

Identifier	REQ-10.08.01-TS-1180.0190
Requirement	The system HMI shall inform the user about the status of optimization
	process.
Title	Optimization process status.
Status	<validated></validated>
Rationale	The user needs to know if the optimization process is currently running or it
	is finished.
Category	<functional></functional>
Validation Method	
Verification Method	<test></test>

1159

1160 [REQ Trace]

Relationship	Linked Element Type	Identifier	Compliance
<applies_to></applies_to>	<operational area="" focus=""></operational>	OFA05.03.04	N/A
<allocated to=""></allocated>	<functional block=""></functional>	Local Traffic Complexity Mgt(LTCM)	N/A
<satisfies></satisfies>	<enabler></enabler>	ER ATC 92	<partial></partial>
<satisfies></satisfies>	<atms requirement=""></atms>	REQ-04.07.01-OSED-0002.0002	<partial></partial>

1161

1162

1163

[REQ]	
Identifier	REQ-10.08.01-TS-1180.0200
Requirement	The system HMI shall allow the user to cancel the optimization process at any time.
Title	Optimization process cancelation.
Status	<validated></validated>
Rationale	The user can cancel the optimization process if it takes too long to propose an optimal solution.
Category	<functional></functional>

founding members



Avenue de Cortenbergh 100 | B -1000 Bruxelles

www.sesarju.eu

55 of 71

Validation Method	
Verification Method	<test></test>

1164 1165

[REQ Trace]			
Relationship	Linked Element Type	Identifier	Compliance
<applies to=""></applies>	<operational area="" focus=""></operational>	OFA05.03.04	N/A
<allocated to=""></allocated>	<functional block=""></functional>	Local Traffic Complexity Mgt(LTCM)	N/A
<satisfies></satisfies>	<enabler></enabler>	ER ATC 92	<partial></partial>
<satisfies></satisfies>	<atms requirement=""></atms>	REQ-04.07.01-OSED-0002.0002	<partial></partial>

1166

1167

1168 [REQ]

L - * J	
Identifier	REQ-10.08.01-TS-1180.0210
Requirement	The system HMI shall allow the user to select the more suitable flight/s to
-	apply the what-if trajectory proposals.
Title	Selection of flight candidates.
Status	<validated></validated>
Rationale	The user can select from the flight list any flight as candidate for applying what-if trajectory actions, usually based on their contribution to the traffic complexity.
Category	<hmi></hmi>
Validation Method	
Verification Method	<test></test>

1169

1170 [REQ Trace]

Relationship	Linked Element Type	Identifier	Compliance
<applies to=""></applies>	<operational area="" focus=""></operational>	OFA05.03.04	N/A
<allocated_to></allocated_to>	<functional block=""></functional>	Local Traffic Complexity Mgt(LTCM)	N/A
<satisfies></satisfies>	<enabler></enabler>	ER ATC 92	<partial></partial>
<satisfies></satisfies>	<atms requirement=""></atms>	REQ-04.07.01-OSED-0001.0020	<partial></partial>
<satisfies></satisfies>	<atms requirement=""></atms>	REQ-04.07.01-OSED-REL5.0008	<full></full>
<satisfies></satisfies>	<atms requirement=""></atms>	REQ-04.07.01-SPR-2000.0030	<partial></partial>

1171

1172

1173 [REQ]

Identifier	REQ-10.08.01-TS-1180.0220
Requirement	The system HMI shall display the trajectory of the flight on which the what-if
	trajectory is going to be applied.
Title	Graphical trajectory display.
Status	<in progress=""></in>
Rationale	The user can see graphically the trajectory of the flight and easily assesses
	the changes to be applied.
Category	<hmi></hmi>
Validation Method	
Verification Method	<test></test>

1174

1175 [REQ Trace]

Relationship	Linked Element Type	Identifier	Compliance
<applies to=""></applies>	<operational area="" focus=""></operational>	OFA05.03.04	N/A
<allocated_to></allocated_to>	<functional block=""></functional>	Local Traffic Complexity Mgt(LTCM)	N/A
<satisfies></satisfies>	<enabler></enabler>	ER ATC 92	<partial></partial>
<satisfies></satisfies>	<atms requirement=""></atms>	REQ-04.07.01-OSED-REL5.0008	<full></full>
<satisfies></satisfies>	<atms requirement=""></atms>	REQ-04.07.01-OSED-REL5.0009	<partial></partial>

1176

1177

1178

[REQ]	
Identifier	REQ-10.08.01-TS-1180.0230
Requirement	The system HMI shall allow the user to set the what-if trajectory in a text mode.

founding members

Avenue de Cortenbergh 100 | B -1000 Bruxelles

www.sesarju.eu

56 of 71

Title	Trajectory input text mode.
Status	<in progress=""></in>
Rationale	The user could set the what-if trajectory defining the waypoints of the new trajectory in text mode.
Category	<hmi></hmi>
Validation Method	
Verification Method	<test></test>

1179

1180 [REQ Trace]

Relationship	Linked Element Type	Identifier	Compliance
<applies to=""></applies>	<operational area="" focus=""></operational>	OFA05.03.04	N/A
<allocated_to></allocated_to>	<functional block=""></functional>	Local Traffic Complexity Mgt(LTCM)	N/A
<satisfies></satisfies>	<enabler></enabler>	ER ATC 92	<partial></partial>
<satisfies></satisfies>	<atms requirement=""></atms>	REQ-04.07.01-OSED-REL5.0008	<full></full>
<satisfies></satisfies>	<atms requirement=""></atms>	REQ-04.07.01-OSED-REL5.0009	<partial></partial>

1181

1182

1183

[REQ]	
Identifier	REQ-10.08.01-TS-1180.0240
Requirement	The system HMI shall display the workload or complexity indicators before and after applying the what-if trajectory on the same graphic.
Title	Complexity comparison.
Status	<in progress=""></in>
Rationale	The complexity values are displayed before and after applying the what-if proposal so the user can assess easily the impact of the proposals.
Category	<hmi></hmi>
Validation Method	
Verification Method	<test></test>

1184

1185 [REQ Trace]

Relationship	Linked Element Type	Identifier	Compliance
<applies to=""></applies>	<operational area="" focus=""></operational>	OFA05.03.04	N/A
<allocated to=""></allocated>	<functional block=""></functional>	Local Traffic Complexity Mgt(LTCM)	N/A
<satisfies></satisfies>	<enabler></enabler>	ER ATC 92	<partial></partial>
<satisfies></satisfies>	<atms requirement=""></atms>	REQ-04.07.01-OSED-REL5.0007	<partial></partial>
<satisfies></satisfies>	<atms requirement=""></atms>	REQ-04.07.01-OSED-REL5.0013	<partial></partial>
<satisfies></satisfies>	<atms requirement=""></atms>	REQ-04.07.01-SPR-2000.0030	<full></full>
<satisfies></satisfies>	<atms requirement=""></atms>	REQ-04.07.01-SPR-2000.0040	<partial></partial>
<satisfies></satisfies>	<atms requirement=""></atms>	REQ-04.07.01-SPR-CAP1.0030	< Partial>
<satisfies></satisfies>	<atms requirement=""></atms>	REQ-04.07.01-SPR-CEFF.0030	< Partial>
<satisfies></satisfies>	<atms requirement=""></atms>	REQ-04.07.01-SPR-APUN.0010	< Partial>
<satisfies></satisfies>	<atms requirement=""></atms>	REQ-04.07.01-SPR-FEFF.0020	< Partial>

1186

1187

1188

[REQ]	
Identifier	REQ-10.08.01-TS-1180.0250
Requirement	The system HMI shall allow the user to define a set of predefined what-if
-	trajectory actions to be stored in the system.
Title	HMI predefined actions definition.
Status	<in progress=""></in>
Rationale	Once the user has assessed the suitability of different what-if actions the
	user stores them in the system offline using a dedicated HMI interface.
Category	<hmi></hmi>
Validation Method	
Verification Method	<test></test>

1189 1190

[REQ Trace]			
Relationship	Linked Element Type	Identifier	Compliance
<applies to=""></applies>	<operational area="" focus=""></operational>	OFA05.03.04	N/A

founding members



Avenue de Cortenbergh 100 | B -1000 Bruxelles

www.sesarju.eu

57 of 71

<allocated to=""></allocated>	<functional block=""></functional>	Local Traffic Complexity Mgt(LTCM)	N/A
<satisfies></satisfies>	<enabler></enabler>	ER ATC 92	<partial></partial>
<satisfies></satisfies>	<atms requirement=""></atms>	REQ-04.07.01-OSED-REL5.0010	<full></full>
<satisfies></satisfies>	<atms requirement=""></atms>	REQ-04.07.01-SPR-2020.0020	<partial></partial>

1191 1192

1193

[REQ]	
Identifier	REQ-10.08.01-TS-1180.0260
Requirement	The system HMI shall allow the user to restore the set of predefined what-if trajectory actions available in the system to implement them for solving air traffic imbalance situations.
Title	Restore predefined what-if actions.
Status	<in progress=""></in>
Rationale	The user can restore in the system, through the system HMI, all the previously saved predefined what-if trajectory actions so that they can be implemented when needed.
Category	<hmi></hmi>
Validation Method	
Verification Method	<test></test>

1194

1195 [REQ Trace]

Relationship	Linked Element Type	Identifier	Compliance
<applies to=""></applies>	<operational area="" focus=""></operational>	OFA05.03.04	N/A
<allocated to=""></allocated>	<functional block=""></functional>	Local Traffic Complexity Mgt(LTCM)	N/A
<satisfies></satisfies>	<enabler></enabler>	ER ATC 92	<partial></partial>
<satisfies></satisfies>	<atms requirement=""></atms>	REQ-04.07.01-OSED-REL5.0010	<full></full>
<satisfies></satisfies>	<atms requirement=""></atms>	REQ-04.07.01-SPR-2020.0020	<partial></partial>

1196

1197

1198 3.1.9 Configuration Requirements

1199 This sub-section describes the requirements related to the system configuration

1200

[REQ]

Identifier	REQ-10.08.01-TS-1190.0010	
Requirement	The system shall read configuration files for defining default behaviour of its	
	modules.	
Title	Configuration files.	
Status	<validated></validated>	
Rationale	The default behaviour of the system and its modules will be defined in the configuration files	
Category	<functional></functional>	
Validation Method		
Verification Method	<test></test>	

1201

1202 [REQ Trace]

Relationship	Linked Element Type	Identifier	Compliance
	,,		
<applies_to></applies_to>	<operational area="" focus=""></operational>	OFA05.03.04	N/A
<allocated to=""></allocated>	<functional block=""></functional>	Local Traffic Complexity Mgt(LTCM)	N/A
<satisfies></satisfies>	<atms requirement=""></atms>	REQ-04.07.01-OSED-0001.0019	<full></full>
<satisfies></satisfies>	<atms requirement=""></atms>	REQ-04.07.01-SPR-2020.0030	<partial></partial>

1203 1204

1204

1205 [REQ]

Identifier	REQ-10.08.01-TS-1190.0020	
Requirement	Each system shall define the configuration parameters needed for its default	
	behaviour.	
Title	Module configuration files.	
Status	<validated></validated>	

founding members



Avenue de Cortenbergh 100 | B -1000 Bruxelles

www.sesarju.eu

58 of 71

59 of 71

Rationale	The modules default behaviour will be defined by means of its own	
	configuration parameters.	
Category	<functional></functional>	
Validation Method		
Verification Method	<inspection></inspection>	

1206 1207

[REQ Trace]			
Relationship	Linked Element Type	Identifier	Compliance
<applies to=""></applies>	<operational area="" focus=""></operational>	OFA05.03.04	N/A
<allocated_to></allocated_to>	<functional block=""></functional>	Local Traffic Complexity Mgt(LTCM)	N/A
<satisfies></satisfies>	<atms requirement=""></atms>	REQ-04.07.01-OSED-0001.0005	<partial></partial>
<satisfies></satisfies>	<atms requirement=""></atms>	REQ-04.07.01-OSED-0001.0019	<full></full>
<satisfies></satisfies>	<atms requirement=""></atms>	REQ-04.07.01-SPR-2020.0030	<partial></partial>

1208

1209

1	21	0	
l	Ζ1	0	

[REQ]	
Identifier	REQ-10.08.01-TS-1190.0030
Requirement	The system shall allow the user to modify the configuration parameters offline.
Title	Modification of configuration parameters.
Status	<validated></validated>
Rationale	The user can control the system default behaviour modifying the configuration parameters.
Category	<functional></functional>
Validation Method	
Verification Method	<test></test>

1211

1212 [REQ T
--------	-------

[REQ Trace]			
Relationship	Linked Element Type	Identifier	Compliance
<applies_to></applies_to>	<operational area="" focus=""></operational>	OFA05.03.04	N/A
<allocated to=""></allocated>	<functional block=""></functional>	Local Traffic Complexity Mgt(LTCM)	N/A
<satisfies></satisfies>	<atms requirement=""></atms>	REQ-04.07.01-OSED-0001.0019	<full></full>
<satisfies></satisfies>	<atms requirement=""></atms>	REQ-04.07.01-SPR-2020.0030	<partial></partial>

1213

1214

1215 [REQ]

Identifier	REQ-10.08.01-TS-1190.0040	
Requirement	The system shall read the configuration parameters from the configuration	
	files.	
Title	configuration parameter files	
Status	<validated></validated>	
Rationale	Configuration parameters will be available off-line in specific files.	
Category	<functional></functional>	
Validation Method		
Verification Method	<test></test>	

1216

1217 **IREQ** Tracel

Relationship	Linked Element Type	Identifier	Compliance
<applies to=""></applies>	<operational area="" focus=""></operational>	OFA05.03.04	N/A
<allocated_to></allocated_to>	<functional block=""></functional>	Local Traffic Complexity Mgt(LTCM)	N/A
<satisfies></satisfies>	<atms requirement=""></atms>	REQ-04.07.01-OSED-0001.0019	<full></full>
<satisfies></satisfies>	<atms requirement=""></atms>	REQ-04.07.01-SPR-2020.0030	<partial></partial>

1218

1219

3.2 Adaptability 1220

1221 1222 [REQ]

founding members

Avenue de Cortenbergh 100 | B -1000 Bruxelles www.sesarju.eu

Identifier	REQ-10.08.01-TS-1200.0010	
Requirement	The system shall be able to use different complexity calculation algorithms.	
Title	Different complexity algorithms.	
Status	<validated></validated>	
Rationale	Different algorithms can be used to estimate the workload, and complexity indicators so the system allows the user to assess different methods of complexity calculation.	
Category	<functional></functional>	
Validation Method		
Verification Method	<test></test>	

1223

1224	[RE
------	-----

Relationship	Linked Element Type	Identifier	Compliance
<applies to=""></applies>	<operational area="" focus=""></operational>	OFA05.03.04	N/A
<allocated to=""></allocated>	<functional block=""></functional>	Local Traffic Complexity Mgt(LTCM)	N/A
<satisfies></satisfies>	<atms requirement=""></atms>	REQ-04.07.01-OSED-0001.0004	<full></full>
<satisfies></satisfies>	<atms requirement=""></atms>	REQ-04.07.01-OSED-0001.0014	<full></full>

1225

1226

1227 3.3 Performance Characteristics

1228

1	229	[R

[REQ]	
Identifier	REQ-10.08.01-TS-1300.0020
Requirement	The system shall be able to calculate the traffic complexity in less than five seconds by means of the algorithmic approach complexity calculation.
Title	Algorithmic complexity calculation maximum time.
Status	<validated></validated>
Rationale	A complexity calculation maximum time is defined using the algorithmic approach.
Category	<functional></functional>
Validation Method	
Verification Method	<test></test>

1230

1231 [REQ Trace]

Relationship	Linked Element Type	Identifier	Compliance
<applies to=""></applies>	<operational area="" focus=""></operational>	OFA05.03.04	N/A
<allocated_to></allocated_to>	<functional block=""></functional>	Local Traffic Complexity Mgt(LTCM)	N/A
<satisfies></satisfies>	<atms requirement=""></atms>	REQ-04.07.01-SPR-1000.0010	<partial></partial>

1232 1233

1234

[REQ]	
Identifier	REQ-10.08.01-TS-1300.0050
Requirement	The system shall be able to propose an optimal sectorization in an average
	time of 40 seconds.
Title	Optimization process mean time.
Status	<validated></validated>
Rationale	A optimization average time is defined for the system to find an optimal sector configuration. As the optimization process depends on the number of flight and the scenario, this value is a statistical average time for the optimization process. The time limit will be defined in a further performance requirement.
Category	<functional></functional>
Validation Method	
Verification Method	<test></test>

1235

1236 [REQ Trace]

founding members

📜 🧭 A

Avenue de Cortenbergh 100 | B -1000 Bruxelles www.sesarju.eu

60 of 71

61 of 71

Relationship	Linked Element Type	Identifier	Compliance
<applies to=""></applies>	<operational area="" focus=""></operational>	OFA05.03.04	N/A
<allocated_to></allocated_to>	<functional block=""></functional>	Local Traffic Complexity Mgt(LTCM)	N/A
<satisfies></satisfies>	<atms requirement=""></atms>	REQ-04.07.01-SPR-1000.0010	<partial></partial>

1237 1238

1239

[REQ]	
Identifier	REQ-10.08.01-TS-1300.0060
Requirement	The system shall be able to propose an optimal sectorization in a maximum
	time of 2 minutes.
Title	Optimization process maximum time.
Status	<validated></validated>
Rationale	A optimization maximum time is defined for the system to find an optimal sector configuration. After this time the optimizer will propose the best solutions found so far.
Category	<functional></functional>
Validation Method	
Verification Method	<test></test>

1240

1241 [REQ Trace]

Relationship	Linked Element Type	Identifier	Compliance
<applies_to></applies_to>	<operational area="" focus=""></operational>	OFA05.03.04	N/A
<allocated to=""></allocated>	<functional block=""></functional>	Local Traffic Complexity Mgt(LTCM)	N/A
<satisfies></satisfies>	<atms requirement=""></atms>	REQ-04.07.01-SPR-1000.0010	<partial></partial>

1242

1243

1244

[REQ]	
Identifier	REQ-10.08.01-TS-1300.0070
Requirement	The system HMI shall be able to display the calculated traffic complexity in
	less than 500 msec.
Title	HMI display maximum time.
Status	<validated></validated>
Rationale	A maximum time is defined for the system to display the received traffic complexity on the HMI.
Category	<functional></functional>
Validation Method	
Verification Method	<test></test>

1245

1246	[R	E	(

[REQ Trace]			
Relationship	Linked Element Type	Identifier	Compliance
<applies to=""></applies>	<operational area="" focus=""></operational>	OFA05.03.04	N/A
<allocated_to></allocated_to>	<functional block=""></functional>	Local Traffic Complexity Mgt(LTCM)	N/A
<satisfies></satisfies>	<atms requirement=""></atms>	REQ-04.07.01-SPR-1000.0010	<partial></partial>

1247 1248

1249 3.4 Safety & Security

1250 This sub-section describes the requirements related to the system safety & security requirements

1251 3.4.1 Safety Requirements

1252

1253 [REQ]

Identifier	REQ-10.08.01-TS-1400.0010
Requirement	The system shall be isolated from the design to avoid any disturbance on
	the operational environment due to system malfunction.
Title	Isolation from operational environment.

founding members

Avenue de Cortenbergh 100 | B -1000 Bruxelles www.sesarju.eu

Status	<in progress=""></in>	
Rationale	The operational system shouldn't be affected by any failure of the traffic	
	complexity management system.	
Category	<safety></safety>	
Validation Method		
Verification Method	<analysis></analysis>	

1254

1255 [REQ Trace]

Relationship	Linked Element Type	Identifier	Compliance
<applies to=""></applies>	<operational area="" focus=""></operational>	OFA05.03.04	N/A
<allocated_to></allocated_to>	<functional block=""></functional>	Local Traffic Complexity Mgt(LTCM)	N/A
<satisfies></satisfies>	<atms requirement=""></atms>	REQ-04.07.01-SPR-2010.0010	<full></full>
<satisfies></satisfies>	<atms requirement=""></atms>	REQ-04.07.01-SPR-2010.0040	<full></full>

1256

1257

1258

[REQ]	
Identifier	REQ-10.08.01-TS-1400.0020
Requirement	The system shall be connected to the operational system through an RLI (Recording and Logging Infrastructure) module that provides isolation from operational environment and a recovery way after system failure.
Title	RLI Isolation and recovery module.
Status	<in progress=""></in>
Rationale	RLI module provides isolation to the operational environment against any system failure and provide the needed information for recovery after a system failure.
Category	<safety></safety>
Validation Method	
Verification Method	<analysis></analysis>

1259

1260 [REQ Trace]

Relationship	Linked Element Type	Identifier	Compliance
<applies_to></applies_to>	<operational area="" focus=""></operational>	OFA05.03.04	N/A
<allocated_to></allocated_to>	<functional block=""></functional>	Local Traffic Complexity Mgt(LTCM)	N/A
<satisfies></satisfies>	<atms requirement=""></atms>	REQ-04.07.01-SPR-2010.0010	<full></full>
<satisfies></satisfies>	<atms requirement=""></atms>	REQ-04.07.01-SPR-2010.0040	<full></full>

1261

1262

1263 3.5 Maintainability

1265 3.6 Reliability

1266 This sub-section describes the requirements related to the system reliability requirements. Reliability 1267 encompasses robustness to abnormal operating conditions.

1268

1269 [REQ]

REQ-10.08.01-TS-1600.0001		
The system shall be developed for continuous operational use (24 hours per		
day, 7 days per week).		
System Availability.		
<validated></validated>		
The system has to be operative continuously.		
<reliability></reliability>		
<analysis></analysis>		

1270



Avenue de Cortenbergh 100 | B -1000 Bruxelles

www.sesarju.eu

62 of 71

¹²⁶⁴ N/A

1271 [REQ Trace]

Relationship	Linked Element Type	Identifier	Compliance
<applies to=""></applies>	<operational area="" focus=""></operational>	OFA05.03.04	N/A
<allocated to=""></allocated>	<functional block=""></functional>	Local Traffic Complexity Mgt(LTCM)	N/A
<satisfies></satisfies>	<atms requirement=""></atms>	REQ-04.07.01-SPR-2010.0010	<partial></partial>
<satisfies></satisfies>	<atms requirement=""></atms>	REQ-04.07.01-SPR-2010.0040	<partial></partial>

1272 1273

1274

[REQ]	
Identifier	REQ-10.08.01-TS-1600.0010
Requirement	The system shall detect format errors on the input data from the external system.
Title	Detection of input data errors from the external sources.
Status	<validated></validated>
Rationale	An error in input data shall be detected to avoid further processing with unreliable data.
Category	<reliability></reliability>
Validation Method	
Verification Method	<test></test>

1275

1276 [REQ Trace]

Relationship	Linked Element Type	Identifier	Compliance
<applies to=""></applies>	<operational area="" focus=""></operational>	OFA05.03.04	N/A
<allocated to=""></allocated>	<functional block=""></functional>	Local Traffic Complexity Mgt(LTCM)	N/A
<satisfies></satisfies>	<atms requirement=""></atms>	REQ-04.07.01-SPR-2010.0010	<partial></partial>
<satisfies></satisfies>	<atms requirement=""></atms>	REQ-04.07.01-SPR-2010.0040	<partial></partial>

1277

1278

1279

[REQ]	
Identifier	REQ-10.08.01-TS-1600.0020
Requirement	The system shall record the errors detected in order to facilitate later analysis.
Title	Store input data errors.
Status	<validated></validated>
Rationale	The user shall be able to perform off-line analysis of the detected errors.
Category	<reliability></reliability>
Validation Method	
Verification Method	<test></test>

1280 1281

[REQ Trace]			
Relationship	Linked Element Type	Identifier	Compliance
<applies_to></applies_to>	<operational area="" focus=""></operational>	OFA05.03.04	N/A
<allocated_to></allocated_to>	<functional block=""></functional>	Local Traffic Complexity Mgt(LTCM)	N/A
<satisfies></satisfies>	<atms requirement=""></atms>	REQ-04.07.01-SPR-2010.0010	<partial></partial>

1282 1283

1284 [REQ]

Identifier	REQ-10.08.01-TS-1600.0030
Requirement	The system shall detect format errors on configuration data.
Title	Configuration data error detection.
Status	<validated></validated>
Rationale	Inconsistent configurations shall be detected.
Category	<reliability></reliability>
Validation Method	
Verification Method	<test></test>

1285 1286

[REQ Trace]			
Relationship	Linked Element Type	Identifier	Compliance
<applies to=""></applies>	<operational area="" focus=""></operational>	OFA05.03.04	N/A

founding members



Avenue de Cortenbergh 100 | B -1000 Bruxelles www.sesarju.eu

63 of 71

<allocated to=""></allocated>	<functional block=""></functional>	Local Traffic Complexity Mgt(LTCM)	N/A
<satisfies></satisfies>	<atms requirement=""></atms>	REQ-04.07.01-SPR-2010.0010	<partial></partial>

1287

1288

1289 [REQ]

[REQ]		
Identifier	REQ-10.08.01-TS-1600.0040	
Requirement	The system shall detect format errors on user input data.	
Title	User input data error detection.	
Status	<validated></validated>	
Rationale	These error detections allow reliable use for intended users.	
Category	<reliability></reliability>	
Validation Method		
Verification Method	<test></test>	

1290 1291

[REQ Trace]			
Relationship	Linked Element Type	Identifier	Compliance
<applies_to></applies_to>	<operational area="" focus=""></operational>	OFA05.03.04	N/A
<allocated_to></allocated_to>	<functional block=""></functional>	Local Traffic Complexity Mgt(LTCM)	N/A
<satisfies></satisfies>	<atms requirement=""></atms>	REQ-04.07.01-SPR-2010.0010	<partial></partial>

1292

1293

1294

REQ-10.08.01-TS-1600.0050
The system shall provide a media to deliver the recorded error to the user or external sources.
Deliver recorded error.
<validated></validated>
This information could be used by the user for further analysis.
<reliability></reliability>
<test></test>

1295

1296 [

[REQ Trace]			
Relationship	Linked Element Type	Identifier	Compliance
<applies_to></applies_to>	<operational area="" focus=""></operational>	OFA05.03.04	N/A
<allocated to=""></allocated>	<functional block=""></functional>	Local Traffic Complexity Mgt(LTCM)	N/A
<satisfies></satisfies>	<atms requirement=""></atms>	REQ-04.07.01-SPR-2010.0010	<partial></partial>

1297

1298

1299 **3.7 Functional block Internal Data Requirements**

1300 This sub-section describes the requirements related to the system internal data requirements.

1301 [REQ]

Identifier	REQ-10.08.01-TS-1700.0010
Requirement	The system should facilitate the use of different complexity calculators by
	means of a common internal interface.
Title	Common internal interfaces.
Status	<validated></validated>
Rationale	Different complexity calculators are used through a common internal
	interface with the system.
Category	<interface></interface>
Validation Method	
Verification Method	<analysis></analysis>

1302

1303 [REQ Trace]

Relationship	Linked Element Type	Identifier	Compliance
founding members			

0

Avenue de Cortenbergh 100 | B -1000 Bruxelles www.sesarju.eu

64 of 71

<applies to=""></applies>	<operational area="" focus=""></operational>	OFA05.03.04	N/A
<allocated to=""></allocated>	<functional block=""></functional>	Local Traffic Complexity Mgt(LTCM)	N/A
<satisfies></satisfies>	<atms requirement=""></atms>	REQ-04.07.01-INTEROP-0001.0001	<partial></partial>

1304

1305

1306 [REQ]

Identifier	REQ-10.08.01-TS-1700.0020
Requirement	The internal interface should be scalable to provide new information needed
	by future complexity calculator modules to be connected to the system.
Title	Scalable interfaces.
Status	<validated></validated>
Rationale	Different complexity calculators may need more information than the defined in the current interface, so the internal interface could be increased to provide that information.
Category	<interface></interface>
Validation Method	
Verification Method	<analysis></analysis>

1307

1308 [REQ Trace]

Relationship	Linked Element Type	Identifier	Compliance
<applies to=""></applies>	<operational area="" focus=""></operational>	OFA05.03.04	N/A
<allocated to=""></allocated>	<functional block=""></functional>	Local Traffic Complexity Mgt(LTCM)	N/A
<satisfies></satisfies>	<atms requirement=""></atms>	REQ-04.07.01-OSED-REL5.0007	<partial></partial>
<satisfies></satisfies>	<atms requirement=""></atms>	REQ-04.07.01-INTEROP-0001.0002	<partial></partial>

1309

1310

1311 [REQ]

[= ∞]	
Identifier	REQ-10.08.01-TS-1700.0030
Requirement	Future complexity calculators shall comply with the internal interface to be connected to the system.
Title	Complexity calculator modules interface.
Status	<validated></validated>
Rationale	The integration of future complexity calculator modules will be straight
	forward if the module complies the internal common interface.
Category	<interface></interface>
Validation Method	
Verification Method	<analysis></analysis>

1312

1313 [REQ Trace]

Relationship	Linked Element Type	Identifier	Compliance
<applies_to></applies_to>	<operational area="" focus=""></operational>	OFA05.03.04	N/A
<allocated to=""></allocated>	<functional block=""></functional>	Local Traffic Complexity Mgt(LTCM)	N/A
<satisfies></satisfies>	<atms requirement=""></atms>	REQ-04.07.01-INTEROP-0001.0002	<partial></partial>

1314

1315

1316 3.8 Design and Construction Constraints

- 1317 This sub-section describes the requirements related to the system design constraints.
- 1318
- 1319 <u>[REQ]</u>

Identifier	REQ-10.08.01-TS-1800.0010
Requirement	The system shall be developed using an operating system compatible with the IBP infrastructure.
Title	Software Operating System.

founding members

Avenue de Cortenbergh 100 | B -1000 Bruxelles

www.sesarju.eu

65 of 71

66 of 71

	Status	<\	/alidated>		
	Rationale	The system must be compatible with the IBP infrastructure and easily			
	T callonalo	maintainable using existing resources and procedures.			
	Category		nteroperability>		
	Validation Method				
	Verification Method		nspection>		
1320	verification method		IIspection>		
1320	[REQ Trace]				
1321	Relationship		Linked Element Type	Identifier	Compliance
	<applies to=""></applies>		<pre><operational area="" focus=""></operational></pre>	OFA05.03.04	N/A
	<allocated to=""></allocated>		<functional block=""></functional>	Local Traffic Complexity Mgt(LTCM)	N/A
	<satisfies></satisfies>		<atms requirement=""></atms>	REQ-04.07.01-SPR-2010.0030	<partial></partial>
1322					
1323					
1324	[REQ]				
	Identifier	R	EQ-10.08.01-TS-1800.00	020	
	Requirement			es used in the software developme	nt shall be
			dustrial standard widely u		
	Title		ogramming languages.		
	Status		/alidated>		
	Rationale	Tł	ne svstem must be easilv	modified and maintainable using e	xistina
			sources and procedures.		5
	Category		nteroperability>		
	Validation Method				
	Verification Method	<	nspection>		
1325			·		
1326	[REQ Trace]				
	Relationship		Linked Element Type	Identifier	Compliance
	<applies to=""></applies>		<operational area="" focus=""></operational>	OFA05.03.04	N/A
	<allocated to=""></allocated>		<functional block=""></functional>	Local Traffic Complexity Mgt(LTCM)	N/A
	<satisfies></satisfies>		<atms requirement=""></atms>	REQ-04.07.01-SPR-2010.0030	<partial></partial>
1327					
1328					
1329	[REQ]				
	Identifier		EQ-10.08.01-TS-1800.00		
	Requirement	Tł	he database and other sta	andard functions (graphics display)	used in the
		de	evelopment shall be indu	stry standard COTS.	
	Title	U	se of COTS software.		
	Status	<\	/alidated>		
	Rationale The system must be easily modified and maintainable using existing		existing		
			sources and procedures.		2
	Category	<	nteroperability>		
	Validation Method				

1330

1331 [REQ Trace]

Relationship	Linked Element Type	Identifier	Compliance
<applies to=""></applies>	<operational area="" focus=""></operational>	OFA05.03.04	N/A
<allocated to=""></allocated>	<functional block=""></functional>	Local Traffic Complexity Mgt(LTCM)	N/A
<satisfies></satisfies>	<atms requirement=""></atms>	REQ-04.07.01-SPR-2010.0030	<partial></partial>

1332 1333

3.9 Functional block Interface Requirements

<Inspection>

1335

1336

5	[REQ]
	Identifier

REQ-10.08.01-TS-1900.0010

founding members

Verification Method



Avenue de Cortenbergh 100 | B -1000 Bruxelles www.sesarju.eu

Requirement	The system shall receive for the complexity calculations the needed data
	from the ATC system to which it is connected.
Title	Data inputs.
Status	<validated></validated>
Rationale	The system must be received the air traffic data from the operational system
	to perform the complexity calculations.
Category	< Interface >
Validation Method	
Verification Method	<test></test>

1337

1338 [R

[REQ Trace]			
Relationship	Linked Element Type	Identifier	Compliance
<applies to=""></applies>	<operational area="" focus=""></operational>	OFA05.03.04	N/A
<allocated to=""></allocated>	<functional block=""></functional>	Local Traffic Complexity Mgt(LTCM)	N/A
<satisfies></satisfies>	<atms requirement=""></atms>	REQ-04.07.01-OSED-0005.0001	<full></full>
<satisfies></satisfies>	<atms requirement=""></atms>	REQ-04.07.01-OSED-0005.0002	<full></full>
<satisfies></satisfies>	<atms requirement=""></atms>	REQ-04.07.01-INTEROP-0001.0001	<full></full>

1339

1340

1341

[REQ]	
Identifier	REQ-10.08.01-TS-1900.0020
Requirement	The system shall be able to filter the received information from the ATC system to which it is connected through configurable filters.
Title	Input data filter configuration.
Status	<validated></validated>
Rationale	The filters improve the performance of the system input data communication by removing unnecessary information.
Category	< Interface >
Validation Method	
Verification Method	<test></test>

1342

1343 [REQ Trace]

Relationship	Linked Element Type	Identifier	Compliance
<applies to=""></applies>	<operational area="" focus=""></operational>	OFA05.03.04	N/A
<allocated_to></allocated_to>	<functional block=""></functional>	Local Traffic Complexity Mgt(LTCM)	N/A
<satisfies></satisfies>	<atms requirement=""></atms>	REQ-04.07.01-OSED-0005.0001	<full></full>
<satisfies></satisfies>	<atms requirement=""></atms>	REQ-04.07.01-OSED-0005.0002	<full></full>
<satisfies></satisfies>	<atms requirement=""></atms>	REQ-04.07.01-INTEROP-0001.0001	<full></full>

1344 1345

1346

[REQ]	
Identifier	REQ-10.08.01-TS-1900.0030
Requirement	The system shall receive the needed configuration data from the ATC
	system to which it is connected.
Title	data input configuration.
Status	<validated></validated>
Rationale	This provides the needed flexibility to the system.
Category	< Interface >
Validation Method	
Verification Method	<test></test>

1347

1348 [REQ Trace]

Relationship	Linked Element Type	Identifier	Compliance
<applies to=""></applies>	<operational area="" focus=""></operational>	OFA05.03.04	N/A
<allocated to=""></allocated>	<functional block=""></functional>	Local Traffic Complexity Mgt(LTCM)	N/A
<satisfies></satisfies>	<atms requirement=""></atms>	REQ-04.07.01-OSED-0001.0019	<full></full>

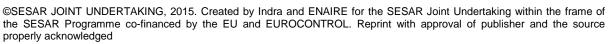
1349 1350

1351

[REQ] founding members

Avenue de Cortenbergh 100 | B -1000 Bruxelles

www.sesarju.eu



67 of 71

Identifier	REQ-10.08.01-TS-1900.0040
Requirement	The system shall be able to configure the communication parameters for the
	link of the ATC system to with it is connected.
Title	ATC system communication parameters configuration.
Status	<validated></validated>
Rationale	The system shall be able to be connecting to different ATC communication
	systems.
Category	< Interface >
Validation Method	
Verification Method	<test></test>

1352

[REQ Trace]			
Relationship	Linked Element Type	Identifier	Compliance
<applies to=""></applies>	<operational area="" focus=""></operational>	OFA05.03.04	N/A
<allocated to=""></allocated>	<functional block=""></functional>	Local Traffic Complexity Mgt(LTCM)	N/A
<satisfies></satisfies>	<atms requirement=""></atms>	REQ-04.07.01-OSED-0001.0019	<full></full>

1354

1355

1	356	
---	-----	--

[REQ		
Identifier	REQ-10.08.01-TS-1900.0050	
Requirement	The system shall be connected to a data base for recover historical information that allow prediction calculation and its storage for historical	
	purposes.	
Title	Data Acquisition Database connection.	
Status	<validated></validated>	
Rationale	Historical information mining and exploitation.	
Category	< Interface >	
Validation Method		
Verification Method	<test></test>	

1357

1358

[REQ Trace]			
Relationship	Linked Element Type	Identifier	Compliance
<applies_to></applies_to>	<operational area="" focus=""></operational>	OFA05.03.04	N/A
<allocated to=""></allocated>	<functional block=""></functional>	Local Traffic Complexity Mgt(LTCM)	N/A
<satisfies></satisfies>	<atms requirement=""></atms>	REQ-04.07.01-OSED-0005.0007	<partial></partial>
<satisfies></satisfies>	<atms requirement=""></atms>	REQ-04.07.01-OSED-0005.0013	<partial></partial>
<satisfies></satisfies>	<atms requirement=""></atms>	REQ-04.07.01-SPR-2020.0020	<partial></partial>

1359

1360





69 of 71

1361 **4 Assumptions**

1362 N/A

1363





Avenue de Cortenbergh 100 | B -1000 Bruxelles www.sesarju.eu

70 of 71

1364 **5 References**

- 1365 [1] Template Toolbox 03.01.03
 1366 https://extranet.sesarju.eu/Programme%20Library/SESAR%20Template%20Toolbox.dot
- 1367 [2] Requirements and V&V Guidelines 03.01.00
 1368 <u>https://extranet.sesarju.eu/Programme%20Library/Requirements%20and%20VV%20Guidelin</u>
 1369 <u>es.doc</u>
- 1370
 [3] Templates and Toolbox User Manual 03.01.01

 1371
 https://extranet.sesarju.eu/Programme%20Library/Templates%20and%20Toolbox%20User%

 1372
 20Manual.doc
- 1373 [4] EUROCONTROL ATM Lexicon
 1374 <u>https://extranet.eurocontrol.int/http://atmlexicon.eurocontrol.int/en/index.php/SESAR</u>
- 1375 **[5]** B04.03 ADD Step 1 (2014 edition) edition 00.02.02 30/04/2015
- 1376 [6] IEEE / MIL Standards
- 1377 [7] 10.1.7-D115 Technical Architecture Description (TAD) edition 00.01.00, 19/03/2014
- 1378 [8] 04.07.01-D62 Step1 V3 Interim Complexity Management OSED edition 00.01.01 14/07/2015
- 1379 [9] 04.07.01-D63 Step1 V3 Interim Complexity Management SPR edition 00.01.01 16/07/2015
- 1380
 [10] 04.07.01-D64
 Step1
 V3
 Interim
 Complexity
 Management
 INTEROP
 edition
 00.01.01

 1381
 30/04/2015
 30/04/2015
 30/04/2015
 30/04/2015
 30/04/2015
 30/04/2015
 30/04/2015
 30/04/2015
 30/04/2015
 30/04/2015
 30/04/2015
 30/04/2015
 30/04/2015
 30/04/2015
 30/04/2015
 30/04/2015
 30/04/2015
 30/04/2015
 30/04/2015
 30/04/2015
 30/04/2015
 30/04/2015
 30/04/2015
 30/04/2015
 30/04/2015
 30/04/2015
 30/04/2015
 30/04/2015
 30/04/2015
 30/04/2015
 30/04/2015
 30/04/2015
 30/04/2015
 30/04/2015
 30/04/2015
 30/04/2015
 30/04/2015
 30/04/2015
 30/04/2015
 30/04/2015
 30/04/2015
 30/04/2015
 30/04/2015
 30/04/2015
 30/04/2015
 30/04/2015
 30/04/2015
 30/04/2015
 30/04/2015
 30/04/2015
 30/04/2015
 30/04/2015
 30/04/2015
 30/04/2015
 30/04/2015
 30/04/2015
 30/04/2015
 30/04/2015
 30/04/2015
 30/04/2015
 30/04/2015
 30/04/2015
- 1382 [11] SESAR Technical Specification.dot edition 03.00.00 08/05/2012
- 1383 [12] P04.07.01-D71 Step 1 V3 VALP edition 00.01.03 03/12/2015
- 1384 [13]07.02-D42 Step 1 Network Sub-system Technical Architecture edition 00.02.00 15/05/2014
- 1385 [14] ATM Master Plan website: <u>https://www.atmmasterplan.eu/working</u>
- **1386 5.1** Use of copyright / patent material /classified material
- 1387 N/A
- 1388 5.1.1 Classified Material
- 1389 N/A
- 1390

founding members

Avenue de Cortenbergh 100 | B -1000 Bruxelles www.sesarju.eu

1391

1392

1393

founding members



Avenue de Cortenbergh 100 | B -1000 Bruxelles www.sesarju.eu

©SESAR JOINT UNDERTAKING, 2015. Created by Indra and ENAIRE for the SESAR Joint Undertaking within the frame of the SESAR Programme co-financed by the EU and EUROCONTROL. Reprint with approval of publisher and the source properly acknowledged

-END OF DOCUMENT-

71 of 71